

Viewpoint pubs.acs.org/JPCC

# Metal Hydrides and Related Materials. Energy Carriers for Novel Hydrogen and Electrochemical Storage



Cite This: J. Phys. Chem. C 2020, 124, 7599-7607



**ACCESS** 



Metrics & More



Article Recommendations

#### 1. INTRODUCTION

The seventh edition of the International Renewable and Sustainable Energy Conference (IRSEC) was held in Agadir (Sofitel Royal Bay, November 27-30, Morocco) under the Program Chair of Prof. Ahmed Ennaoui (IRESEN). IRSEC, as one of the biggest conferences in north Africa, aims at creating an international forum to facilitate discussions and exchanges in all aspects of renewable and sustainable energy. This Viewpoint will summarize the scientific presentations and stimulated discussions during the Special Session (November 28-29) on Metal Hydrides' Energy covering topics of metal hydrides and energy related issues for innovative processes and technologies, with a focus on magnesium-based hydrides, intermetallic hydrides, complex and melt hydrides, porous materials, and thin films.

Materials such as metal hydrides are distinctive owing to the presence of the lightest element of the periodic table (H), being bonded to a metal. The chemical bond due to the metal-hydrogen interaction type and equilibrium conditions could be translated into a multitude of properties and applications, such as solid-state hydrogen and heat storage, thermal and electrochemical batteries, chemical compression, hydrogen sensors and photochromic devices. For the sake of optimization of properties and functionalities of metal hydrides, this meeting, gathering experts and international scientists, aimed at presenting the recent advances in the field of materials for energy storage and conversion. The addressed topics moved from fundamental aspects to technological challenges for safer hydrogen storage, high-capacity electrodes and Li/Mg solid-state battery electrolytes, with high ionic conductivities. The discussions covered advanced characterization studies, such as operando/in situ X-ray scattering, electrochemical data analysis, thermodynamics, reactions kinetics, and ionic/electronic properties determination, combined with theoretical calculations. The recent implication of borohydrides in all-solid-state batteries is one of the questions discussed here, in addition to the central application with respect to hydrogen storage technologies.

# 2. MEETING AND DISCUSSIONS

2.1. Solid-State Hydrogen and Heat Storage for **Energy Conversion.** Renewable energies, such as photovoltaic and wind power, are characterized by intermittent production, so their storage is necessary for an efficient management. Among several solutions proposed, the use of hydrogen as an energy carrier is under investigation. Compared

to batteries, hydrogen allows storing larger amounts of energy in small volumes, over a long time, i.e., no self-discharge issues, with low environmental impact. Hydrogen can be absorbed in the form of a metal hydride under mild conditions, i.e., close to room temperatures and atmospheric pressure. This solution ensures a safe storage and reduces the volume required for storing even large quantities of hydrogen. Solid-state hydrogen storage based on hydrides has been investigated in recent years, with the goal to improve hydrogen gravimetric and volumetric density and to match thermodynamic requirements necessary for dehydrogenation reactions with an equilibrium close to ambient conditions. Accordingly, Marcello Baricco (Department of Chemistry and NIS, University of Turin, Italy) presented a talk on "Metal Hydrides as Hydrogen Carriers", showing the advances in the field of application of metal hydrides, as well as an outline of the recent results obtained on melt hydrides as energy carriers. Using state-of-the-art characterization techniques, he reported the results obtained in his research group on hydrogen sorption and assessments of thermodynamic properties for metal hydrides and intermetallic compounds (e.g., MgH<sub>2</sub>, La(Ni,Al)<sub>5</sub>H<sub>7</sub>).<sup>2,3</sup> On the basis of hydrogen sorption properties, he showed applications of solidstate hydrogen tanks coupled with PEM fuel cells. A novel category of materials was presented, dealing with disordered solid solutions with a high configurational entropy  $S_{\text{conf}} > 1.5R$ , where R is the gas constant, which are commonly defined High-Entropy Alloys (HEA). Lattice distortion in bcc HEA allows hydrogen to accommodate not only in tetrahedral interstitial sites but also even in the octahedral ones, increasing the hydrogen gravimetric density. An in-house developed method, based on maps related to atomic radius, electronegativity, and electronic concentration, has been used to identify HEAs to be used as hydrogen carriers. As an example under study, hydrogen sorption properties of the TiV<sub>0.6</sub>Cr<sub>0.3</sub>Zr<sub>0.3</sub>NbMo alloy, which consists of a solid solution with cubic centered body structure plus a fraction of intermetallic compounds, was discussed. Hydrogen storage at large scale remains a challenge and the HyCARE project,<sup>6</sup> supported by the European Fuel Cells and Hydrogen Joint

Published: April 9, 2020





Undertaking, was also presented. The project involves the production of about 5 tons of a metal alloy, which will fill special containers for large-scale stationary hydrogen storage. The thermal management of the plant will take place through an innovative approach, making use of phase change materials (PCM), significantly increasing the efficiency of the process. The amount of stored hydrogen will be around 50 kg, which will represent the highest quantity ever stored in Europe with this technique. Additional details on the concept and the research behind are also given below by Erika M. Dematteis.

Takayuki Ichikawa (Graduate School of Engineering, Hiroshima University, Japan) delivered a talk on "Metal Hydrides for H2 storage, heat storage, chemical compression, and anode of Li-ion batteries". In several decades, metal hydrides were studied for hydrogen storage with high volumetric density of hydrogen. Recently, several functional applications of metal hydride have been developed, such as those listed in the title of the presentation.

Metal hydrides are candidate materials for heat storage. Hydrogen absorption/desorption reactions can be written according to following equation, including the heat of reaction:

$$M + (x/2)H_2 \leftrightarrow MH_x + \Delta H_{ab} \tag{1}$$

Here,  $\Delta H_{ab}$  is the enthalpy change for hydrogen absorption. Reaction 1 indicates that the hydrogen absorption/desorption reaction can be used as a reversible thermochemical heat storage system. The thermochemical heat storage system has a higher heat storage capacity if compared to sensible heat and latent heat systems. Titanium hydride (TiH<sub>2</sub>) is considered to be suitable for practical applications, due to the high  $\Delta H_{ab}$  of about 144 kJ/mol H<sub>2</sub>. In order to use TiH<sub>2</sub> as a thermochemical heat storage medium, the hydrogenating reaction of Ti must be controlled under a wide temperature range. So, the hydrogen absorption reaction should be fast even at low temperatures. However, a high temperature of 400 °C is required to realize the hydrogen absorption reaction of

In previous works about kinetic improvement of hydrogen sorption reactions in magnesium, magnesium hydride (MgH<sub>2</sub>) is the one of the most studied metal hydride materials for solid-state hydrogen storage, owing to its high gravimetric capacity and low cost. The hydrogen absorption reaction kinetics is improved by metal or metal oxide additives. Among them, it has been revealed by Barkhordarian et al. 10 that Nb<sub>2</sub>O<sub>5</sub> has superior properties. Following this report, Ichikawa's group reported that Mg catalyzed by Nb2O5 can absorb hydrogen even at room temperature. 11 In these studies on MgH<sub>2</sub>, several kinds of solid additives were investigated to improve the hydrogen absorption reaction of Ti. However, remarkable additive effects were not found. In addition, the reproducibility of the results is rather poor for all samples, which suggests that the reactivity changed during experiments. Therefore, Ichikawa has studied the hydrogen absorption reaction of Ti to improve the kinetics. The experimental details of this work were presented by Keita Shinzato (Ph.D. student in Ichikawa's group). He reported a study aimed to improve the hydrogen absorption kinetics of Ti by the ball-milling method with suitable additives. 12 In particular, the degradation of reactivity for hydrogen on dehydrogenated TiH2 was investigated. From the obtained results, it is clarified that the pristine Ti itself should have an active surface to absorb hydrogen. However, the reactivity was lost after 1 day, even keeping the sample in a glovebox filled with purified argon, i.e., with few ppm of water

and oxygen. It is considered, from the above results, that Ti can easily oxidize, so that the reactivity for hydrogen is lost by the presence of a surface oxide layer. However, when Ti was ballmilled with acetone, the hydrogen can be easily absorbed, even at room temperature. Thus, it is found that acetone modified the surface of Ti. In addition, the hydrogen absorption properties of Ti were more improved by ball-milling with graphite. Although Ti milled with acetone was also deactivated after 7 days, the reactivity with hydrogen of the Ti milled with graphite was kept rather high for more than 7 days.

With respect to the chemical compression using metal hydrides, the van't Hoff equation (2) leads to important thermodynamic properties on the hydrogen absorption/ desorption reaction of the material:

$$\ln P_{\rm eq}/P_0 = \Delta H/R \cdot 1/T + \Delta S/R \tag{2}$$

where  $P_{\rm eq}$  is the equilibrium pressure at a fixed temperature (T),  $P_0$  is standard pressure,  $\Delta H$  is the formation enthalpy of the metal hydride, R is the gas constant, and  $\Delta S$  is the entropy of hydrogen gas at standard conditions. If a metal hydride is selected,  $\Delta H$  is determined, indicating the variable value is only temperature. Therefore, eq 2 suggests that  $P_{eq}$  depends on reaction temperature, so that hydrogen can be compressed by increasing the temperature. In the presentation, it has been shown that the hydrogen can be compressed from 5 to 82 MPa by heating a Ti-Cr-Mn alloy from room temperature (RT) up to 250 °C. In order to realize a metal hydride-based compressor, the sorption properties as well as cyclic durability were studied at high temperatures and pressures. It is revealed from the investigation that a high-vanadium-containing V-Ti-Cr alloy is stable after 10 cycles, but a low-vanadiumcontaining V-Ti-Cr alloy is continuously degraded over a number of cycles up to 100 cycles. 13,14

Finally, Ichikawa discussed the question of interaction of lithium with metal hydrides for application as anode material for lithium-ion batteries. Metal hydride can react with lithium according to the following reaction:

$$MH_2 + 2Li \rightarrow M + 2LiH$$
 (3)

The equilibrium voltage can be deduced from the free energy (FE) written by

$$2FE = \Delta H_{ab}^{0} - T(\Delta S_{ab}^{0} + \Delta S^{0}(H_{2})) - 2\Delta H^{0}(LiH) + 2TS(LiH) - 2TS(Li)$$
 (4)

Because  $\Delta S^0(H_2)$ ,  $\Delta H^0(LiH)$ , S(LiH), and S(Li) are known, information on hydrogen absorption enthalpy and entropy changes can be obtained from equilibrium voltage measurements. TiH2 MgH2, and VH2 were investigated as anode materials. As a result, quite a good relationship between thermodynamics of hydrogen absorption and reaction voltage (V vs Li<sup>+</sup>/Li) has been obtained for these three hydrides. 15-7

In the current context of sustainable, clean and safe energy, the development of novel solid-state hydrogen storage materials, with high-hydrogen density, capacities and good reversibility, is stringently required, as stated by Claudia Zlotea (CNRS-ICMPE, Thiais, France) in her presentation on "Multi-Principal-Element Alloys based on refractory elements for hydrogen storage". She presented recent progress in hydrogen absorption in novel Multi-Principal-Element Alloys (MPEAs) based on refractory elements. These materials belong to a new metallurgical paradigm, based on the alloying of four or more elements with equal concentrations (Figure 1a).18 Most of

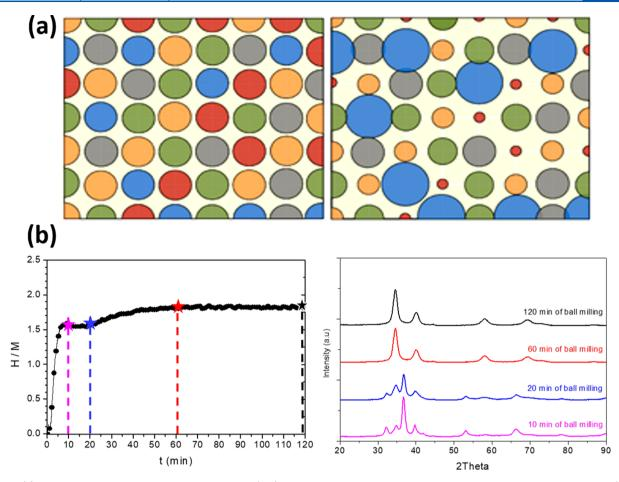


Figure 1. (a) Idealistic illustration of the concept of MPEAs (left); atomic size mismatch among different component elements in MPEAs (right). Adapted with permission from ref 19. Copyright 2016 Elsevier. (b) Hydrogen uptake profile during reactive ball milling of TiVZrNb under  $H_2$  atmosphere (left) and the XRD patterns after 10, 20, 60, and 120 min of milling process (right) (corresponding to the stars in the left figure). Adapted with permission from ref 22. Copyright 2019 MDPI.

reports concerning these alloys describe their structure, microstructure, and mechanical properties, <sup>19</sup> whereas functional properties, such as hydrogen sorption, are scarcely investigated. <sup>20</sup> Among all multiprincipal-element effects, the development of large lattice strain distortions due to the atomic size mismatch among different component elements is particularly interesting for hydrogen storage (Figure 1b). This parameter is defined as  $\delta = \sqrt{\sum_i c_i \cdot \left(1 - \frac{r_i}{r}\right)^2}$ , where  $c_i$  and  $r_i$  are the atomic fraction and the atomic radius, respectively, of element i and  $\overline{r} = \sum_i c_i \cdot r_i$ . The creation of large interstitial

sites might be beneficial for the insertion of large amount of hydrogen.

One of the most promising MPEA with improved hydrogen

One of the most promising MPEA with improved hydrogen storage performances is the bcc TiVZrNbHf alloy. The hydrogenation of this alloy is a single-step reaction, with a storage capacity as high as 2.5 H/M (2.7 wt %), which is larger than that for conventional transition metal hydrides (H/M = 2.0) and unexpectedly comparable to that of rare-earth metal hydrides (H/M > 2.3). On the basis of these results, the quaternary TiVZrNb alloy, as well as quinary TiVZrNbTa and TiZrNbHfTa alloys, have been synthesized by classical melting methods or by mechano-synthesis under an inert atmosphere. To directly produce hydrides, researchers in Zlotea's group have employed the reactive ball milling under hydrogen gas, starting from the pure metal powders (Figure

1b). The TiVZrNb and TiVZrNbTa alloys are single-phase bcc and undergo a one-step reaction with hydrogen, forming a dihydride phase (H/M = 2). On the contrary, the TiZrNbHfTa MPEA behaves as a conventional bcc metals, with two distinct phase transitions at different pressures, forming the monohydride and then the dihydride phases. She suggested that the lattice distortion,  $\delta$ , might play an important role: larger  $\delta$  would favor a single-step reaction, whereas small  $\delta$  values would favor a two-step transformation, as encountered for conventional bcc alloys. The hydrogen absorption/ desorption in TiVZrNb and TiVZrNbTa alloys is completely reversible, and the capacities vary between 2 and 3 wt %. Despite a fading of the capacity for the first cycle, the reversible capacity of these materials stabilized around 2 wt % (for at least 10 cycles), without disproportionation or irreversible segregation during hydrogenation. In summary, Zlotea said this new research topic is only at the beginning but holds the promise of interesting fundamental findings for hydrogen storage. However, large research efforts are required to rationalize the reaction with hydrogen due to countless numbers of elemental combinations, playing with chemical composition, elemental concentration, valence electron concentration, lattice distortion, etc.

<u>Erika M. Dematteis</u> (CNRS-ICMPE, Thiais, France) gave a presentation on "Hydrogen storage properties of Mn and Cu substituted TiFe intermetallic compounds" toward the

development of these materials for large scale stationary application in the frame of the HyCARE project.<sup>6</sup> The project has received funding from the Fuel Cells and Hydrogen 2 Joint Undertaking (JU) under grant agreement no. 826352, in the frame of the Horizon 2020 research and innovation program. As an introduction, she highlighted the fact that the increase of air pollution and global temperatures demonstrates how essential it is to look for alternatives to fossil fuels. The efficient storage of renewable energy would enable the transition toward CO2-free energy. In this scenario, hydrogen can be produced from renewable sources and, as an efficient energy carrier, it can be stored for a long period. Metal hydrides are safe materials for solid-state hydrogen storage under mild conditions and with high volumetric densities. TiFe is a low-cost and efficient intermetallic compound for hydrogen storage. It crystallizes in the CsCl-type cubic structure. Upon hydrogen absorption, the consecutive formation of monohydride,  $\beta$ -TiFeH, and dihydride,  $\gamma$ -TiFeH2, occurs, with a total volume expansion of 18% and a maximum gravimetric capacity of 1.86 wt % H<sub>2</sub>.<sup>24</sup> However, TiFe exhibits some drawbacks and particular features as hydrogen storage material. First, it is difficult to activate toward hydrogen absorption. Second, pressure-composition isotherms are characterized by two subsequent plateau pressures. All these properties are at the origin of controversial results concerning the crystal structure of TiFe hydrides/deuterides.<sup>2</sup> Elemental substitutions in the TiFe intermetallic compound can significantly change activation processes and hydrogen storage properties. The activation process is also significantly influenced by the presence of secondary or oxide phases. Interestingly, it has been shown that the compound TiFe<sub>0.90</sub> requires almost no activation process for the first hydrogenation. 25 Partial substitution of Fe by Mn is also reported to reduce the need of alloy activation and, moreover, promotes lower equilibrium pressures at room temperature. 26 Thus, substituted  $Ti(Fe_{1-x}Mn_x)_{0.9}$  alloys combine easy activation and low plateau pressures, being good candidates for hydrogen storage applications. The influence of stoichiometry and Mn/ Cu-to-Fe substitution in TiFe-type alloys on structural properties during reversible hydrogen loading have been investigated, evidencing a very tailorable system as a function of compositions. The Mn and Cu substitution in TiFe intermetallic compounds enables remarkable understanding on hydrogen storage, basic structural knowledge and support to the industrial application of these alloys for the development of an integrated hydrogen tank. The goal is the development of an optimized composition as a function of the thermodynamic window (i.e., temperature and pressure boundaries) defined by the HyCARE project, which aims at storing 50 kg of hydrogen by developing a storage tank with use of a solid-state TiFebased material in large scale. The tank will be based on an innovative concept, linking hydrogen and heat storage in phase change materials to improve energy efficiency and to reduce the footprint of the whole system. It will be connected to a 20 kW Proton Exchange Membrane (PEM) electrolyzer as hydrogen provider and to a 10 kW PEM fuel cell as a hydrogen user. In 2021, the tank will be installed in the site of ENGIE Lab CRIGEN, a research and operational expertise center dedicated to gas, new energy sources and emerging technologies.

Metal-organic frameworks (MOFs) are crystalline materials and have high and regular porosity. They boast of topological and chemical tuneability. They are therefore promising


materials for supporting (sub)nano-objects within their pores, 28-31 for instance, for applications in hydrogen-metal interactions and heterogeneous catalysis. Accordingly, Petra Ágota Szilágyi (Queen Mary University of London) presented the recent progress in this field and research works carried out at the School of Materials Science and Engineering in the presentation entitled "Metal-Organic Frameworks: Templates, Supports, and Surface Functionalization of Pd Nanoclusters". They were able to demonstrate that both nanoclusters and single atoms of Pd may be immobilized and stabilized on functionalized MOFs in a combined experimental-theoretical approach (Figure 2). 32,33 Their newest research, revealed that



**Figure 2.** Illustration of the immobilization of single "naked" atoms of Pd on  $NH_2$ -MIL-101(Cr) and the interaction of the single atoms with  $H_2$  molecules. Reprinted with permission from ref 33. Copyright 2017 The Royal Society of Chemistry.

the adequate matching of linker functionality and guest materials, mostly based in transition metals, may allow for the controlled formation of nanoclusters,<sup>34</sup> based on a powerful combination of experimental and modeling approach. She emphasized that, in this size regime, the properties of materials display a higher size than chemistry dependence; therefore this approach seems to unlock the opportunity of the synthesis and eventual design of nanocomposites with unprecedented properties.

Wojciech Grochala (Center of New Technologies, University of Warsaw, Poland) attracted the attention on the importance of "Waste materials from thermal decomposition of hydrogen storage materials—the case of BN synthesis from (NH<sub>4</sub>)<sub>3</sub>Mg(BH<sub>4</sub>)<sub>5</sub> precursor". One typical requirement underlying the use of chemical hydrogen storage materials in the solid state is related to reversibility of hydrogen desorption, which should either be fast enough to permit charging of the vessel at the hydrogen filling station or at least be so easy that the chemical transformations of material recovered from the replaceable "cartridge" are possible at chemical factory.<sup>35</sup> However, in many cases reversibility of H<sub>2</sub> desorption is bleak, as evidenced by a large number of protonic-hydridic materials. In such a case, the thermally decomposed chemical hydride constitutes a waste. In his presentation, he showed that a "waste", albeit useless for hydrogen reloading, may actually consists of technologically useful material. For instance, the case of (NH<sub>4</sub>)<sub>3</sub>Mg(BH<sub>4</sub>)<sub>5</sub> was described which, upon pyrolysis, yields amorphous BN as shown in Figure 3 (mostly quasihexagonal but also some quasi-cubic).<sup>36</sup> BN is a very important ultrahard and refractory material that finds numerous uses. This synthetic pathway provides indeed for the formation of a-



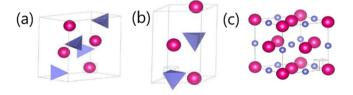
**Figure 3.** SEM image of amorphous BN obtained from pyrolysis of  $(NH_4)_3Mg(BH_4)_5$  precursor. Reprinted with permission from ref 36. Copyright 2020 The Royal Society of Chemistry.

BN already at 220  $^{\circ}$ C, thus at temperature at least 1000  $^{\circ}$ C lower than the current commercial protocols.

2.2. Metal Hydrides for Electrochemical Energy Storage. Michael Heere (IAM-ESS, Karlsruhe Institute of Technology, Germany) presented a talk on "Dynamics and structural evolution in a solid-state Mg-ion conductor" based on magnesium tetrahydroborate, colloquially referred to as magnesium borohydride, and its dynamics with a comprehensive overview given in ref 37. The development of the field of [complex] metal hydrides has been enormous in the last 10 years, and Mohtadi and Orimo stated that the present research on complex metal hydrides is experiencing a "renaissance as energy materials". 38 For the success of future complex metal hydride-based research, the development of highly conductive electrolytes and electrodes is one of the main requirements for a successor of the Li-ion battery.<sup>39</sup> A first Mg-ion conductor based on complex metal hydrides was reported in 2012. Mohtadi et al. 40 demonstrated the possibility to employ magnesium borohydride, Mg(BH<sub>4</sub>)<sub>2</sub>, dissolved in 1,2-dimethoxyethane (DME) in a rechargeable magnesium battery. Recently, new compounds synthesized from Mg(BH<sub>4</sub>)<sub>2</sub> and organic complexes, such as ethylenediamine (C2H8N2, abbreviation "en") a n d digylme (CH<sub>3</sub>OCH<sub>2</sub>OCH<sub>2</sub>OCH<sub>2</sub>OCH<sub>3</sub>),<sup>41,42</sup> were reported to have exceptionally high magnesium-ion conductivity. The reported values were conductivities of  $\sigma = 6 \times 10^{-5} \text{ S cm}^{-1}$  at 70 °C in the solid state for Mg(en) $_{1.0}(BH_4)_2$  and of  $\sigma$  = 2 × 10<sup>-5</sup> S cm<sup>-1</sup> at 77 °C for Mg(BH<sub>4</sub>)<sub>2</sub>-diglyme<sub>0.5</sub>. Nevertheless, the mechanochemical synthesis tends to form X-ray amorphous Mg(BH<sub>4</sub>)<sub>2</sub> and it was postulated by all authors that the latter is beneficial for the conductivity in Mg-ion conductors. In the ongoing studies, Heere is employing total scattering to elaborate the local structure, electrochemical impedance spectroscopy for ionic conductivities measurements and quasi-elastic neutron scattering (QENS) studies were employed to investigate the dynamics of porous and amorphous Mg(BH<sub>4</sub>)<sub>2</sub>. QENS of Mg(BH<sub>4</sub>)<sub>2</sub> shows that the low-energy excitation spectrum strongly depends on the local (crystal or X-ray amorphous) structure, as can be seen by the comparison of as-received γ-Mg(BH<sub>4</sub>)<sub>2</sub> and ball milled, amorphous compound. While as-received  $\gamma$ -Mg(BH<sub>4</sub>)<sub>2</sub> shows almost no quasi-elastic scattering up to 37 °C, the amorphous sample clearly shows a different low-energy excitation spectrum with a higher rotational mobility of the [BH<sub>4</sub>]

tetrahedra. A high rotational mobility is proposed to be a fundamental necessity for high Mg-ion conductivity. This is supported by an almost 2 orders of magnitude higher conductivity in the ball milled sample compared to as-received  $\gamma$ -Mg(BH<sub>4</sub>), at 80 °C. Recently, Le Ruyet et al. <sup>43</sup> reported the same correlation of an amorphous phase found in a Mg-B-N-H system by NMR with a high conductivity of  $3 \times 10^{-6}$  S cm<sup>-1</sup> at 373 K for a solid-state Mg conductor based on Mg(BH<sub>4</sub>)(NH<sub>2</sub>). In general, the work on Mg-B-N-H systems and exploration for instance of dihydrogen bonds seems to increase. 44 Heere evidenced particularly the neutrons source as a unique probe for nondestructive structural and dynamical studies of energy materials, especially for future investigation by fast measurements, 45 and for the development of highly conductive solid-state Mg electrolyte. He stated that neutrons are one of the main requirements for successful post-Li battery research. With these very suitable conductivities in mind,  $Mg(BH_4)_2$  is very promising as a precursor with organic ligands in solid-state Mg electrolytes, while the structure of Mg(en)<sub>1.0</sub>(BH<sub>4</sub>)<sub>2</sub> has not yet been reported. For general information on borohydrides, he referred to refs 46 and 47.

The University of Glasgow (UK) was represented by <u>Siobhan C. Stevenson</u> (The Gregory research group), who provided a presentation on "Mixed borohydride-halides as potential solid-state electrolytes". She investigated the complex lithium—sodium borohydride-halides as a new class of Li<sup>+</sup> conductor with the potential for application as solid-state electrolytes in Li-ion batteries. The structure, stability and ionic conductivity of these new materials were studied as a function of both metal and non-metal composition and compared with the behavior of the known phases of LiBH<sub>4</sub> (Figure 4). This study considered the viability of solid



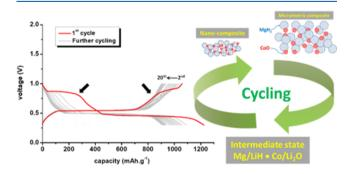
**Figure 4.** Crystal structures of the polymorphs of LiBH<sub>4</sub>: (a) "low temperature" LT phase (orthorhombic Pnma); (b) "high temperature" HT phase (hexagonal  $P6_3mc$ ); (c) "high pressure" HP phase (cubic  $Fm\overline{3}m$ ).

solutions of the form  $\text{Li}_y \text{Na}_{1-y}(\text{BH}_4)_{1-z} X_z$ , where X = halide and where X, y, and z could be varied independently. The extent of the metal solubility (y) was explored for fixed values of X and z. Similarly, the limits of borohydride solubility (1-z) were determined for fixed y (e.g., y=0.5) and X=I. Within the experimentally defined solubility ranges, certain judicious substitutions were discovered to stabilize cubic rock salt borohydride phases, a structure that is otherwise only observed for LiBH4 at high pressure. The NaCl-type unit cells expand (linearly) with increasing z for X=I. No solid solution was found for either z=0 or z=1. Solid solution members with fixed metal content, y=1 are isostructural to HT-LiBH4 itself and all exhibit superionic Li-ion conductivity. She demonstrated that high conductivity is also prevalent in the mixed-ion HP phases.

Jean-Pierre Bonnet (LRCS, Amiens, France/Hiroshima University, Japan), in close collaboration with Takayuki Ichikawa (mentioned above), delivered a talk on recent

research works entitled "CaH2-LiBH4 as negative electrode for solid-state lithium-ion batteries: an unexpected electrochemical behavior". The work was carried out during his sabbatical leave at the Graduate School of Engineering (Hiroshima University). Metal hydrides were introduced by Bonnet's group in France more than 10 years ago as prospective lithium-ion batteries negative electrode materials. Binary, ternary, and complex metal hydrides can be employed, working as conversion materials, giving metal(s) and LiH during reduction. 51,52 Owing to a very low working potential of about 0.5 V vs Li<sup>+</sup>/ Li°, very small polarization (<0.2 V) and a large reversible capacity of 1480 mAh·g<sup>-1</sup>, MgH<sub>2</sub> constitutes herein one of the most investigated metal hydrides for electrochemical applications. However, metal hydrides suffer the unwelcome drawbacks of constrained electrochemical reversibility and slow kinetics in the usual liquid electrolytes. In 2015, Ichikawa et al. 15 made a major breakthrough with the use of a solid-state electrolyte (LiBH<sub>4</sub>) with MgH<sub>2</sub> anode, obtaining a high reversible capacity of 1650 mAh·g<sup>-1</sup> with an extremely low polarization of 0.05 V and durable cyclability. The purpose of Bonnet's work is to study the electrochemical behavior of an anode composite CaH2/LiBH4/acetylene black vs Li, using LiBH<sub>4</sub> as electrolyte. An unexpected large plateau (>1500 mAh·g<sup>-1</sup>) at about 0.18 V is observed and tentative explanations were given, with the help of study on composites involving Ca(BH<sub>4</sub>)<sub>2</sub>, CaB<sub>6</sub>, and SrH<sub>2</sub> in place of CaH<sub>2</sub>. It seems here that both CaH2 and LiBH4 (with theoretical capacities of 1274 and 4992 mAh·g<sup>-1</sup>, respectively) are involved in the conversion reaction.

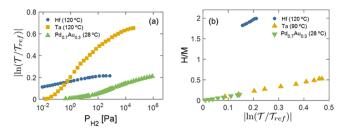
In the same context, Abdel El Kharbachi (Helmholtz Institute Ulm, Germany) talked about the "Optimization of metal hydride anodes and LiBH<sub>4</sub>-based electrolytes for all solid-state lithium-ion batteries". The work was carried out during his research stay in the Hauback group (IFE, Norway). The first part deals with the mechanistic properties of the MgH<sub>2</sub> anode as a function of milling conditions, particle size, cyclability, and electrolyte type (liquid or solid). 53,54 The effect of an electrochemically "active" oxide such as CoO on the cycling performance of the MgH2 anode was shown in a solidstate battery, using a LiBH<sub>4</sub> solid electrolyte at 120 °C (Figure 5). The addition of CoO seems to improve the cyclability, thanks to the reduced diffusion pathways and less polarized electrodes.<sup>55</sup> The findings pointed to a means of guided formation of MgH2-CoO nanocomposites, acting as a conversion-type electrode for all-solid-state Li-ion batteries. The second part of his talk focused on optimizing the ionic



**Figure 5.** Electrochemical cycling of the cell 75MgH<sub>2</sub>-25CoO/LiBH<sub>4</sub>l LiBH<sub>4</sub>lLi disc and illustration of the different phase transformations leading to a nanocomposite electrode. Adapted with permission from ref 55. Copyright 2018 The Royal Society of Chemistry.

conductivity of LiBH<sub>4</sub>-based electrolytes with addition of an amorphous halide-sulfide system. LiBH4 is a good Li-ion conductor only above its solid-state phase transition temperature ( $T_{\rm tr} \sim 110$  °C). The high-T phase can be stabilized by partly substituting BH<sub>4</sub><sup>-</sup> with halides, e.g., Li(BH<sub>4</sub>)<sub>0.75</sub>I<sub>0.25</sub>, thus suppressing the phase transition and preserving high ionic conductivity on cooling to RT. El Kharbachi presented further their approach of investigation of the properties of the  $Li(BH_4)_{1-\nu}X_{\nu}$  (X = Cl, Br, I) phases when embedded in a 0.75Li<sub>2</sub>S·0.25P<sub>2</sub>S<sub>5</sub> amorphous matrix for application in allsolid-state lithium batteries.<sup>56</sup> It has been found that the LiBH<sub>4</sub>-based system improves the ductility and conductivity of the composite electrolyte, which is a priori important for the engineering of the cells. Although structural details need to be studied further, the electrochemical performance and cycling stability were shown to be suitable for application in secondary lithium batteries.

2.3. Metal Hydride Thin Films for Optical Hydrogen Sensors. Lars J. Bannenberg (Faculty of Applied Sciences, Delft University of Technology) presented recent progress on "Metal hydride-based optical hydrogen sensors beyond palladium". As hydrogen is playing a key role in the transition to a sustainable economy and hydrogen-air mixtures are highly explosive, hydrogen detection in a fast, reliable, and accurate manner is crucial to ensure its safe handling. Thin film metal hydride-based optical hydrogen sensors provide an attractive option to sense hydrogen in a variety of conditions and have an attractive safety benefit over other methods of detection. In fact, they do not require the presence of electrical leads near the sensing area. These sensors rely on a change of the optical properties arising from a change in the hydrogenation of the metal hydride sensing layer in response to a different partial hydrogen pressure in the environment of the sensor.<sup>57</sup> The metal hydride most considered so far as a sensing layer is palladium: it can readily dissociate hydrogen at room temperature and has a suitable optical contrast. However, apart from hysteresis, palladium-based thin films suffer from a limited operating range and are only able to monitor hydrogen at relatively high partial pressures. To circumvent the undesirable hysteresis arising from the firstorder metal-to-metal hydride transition, one can, e.g., alloy palladium with gold, which can, for high-enough Au concentrations, eliminate the first-order transition. However, unlike, e.g., nanoparticles, these continuous thin films of Pd<sub>1-v</sub>Au<sub>v</sub> still feature a hysteresis resulting from the clamping of the Pd<sub>1-v</sub>Au<sub>v</sub> thin film to the substrate. Together with the markedly different hydrogen solubility of nanoparticles and thin films, it indicates that different ways of nanostructuring can have a profound impact on the response of a metal hydride to hydrogen.<sup>58</sup> Another approach to design effective hydrogen sensors is to separate the hydrogen dissociation and sensing functionality. Both palladium-capped tantalum and hafnium thin films offer a stable and hysteresis-free optical response to hydrogen over an exceptionally large pressures of at least six orders (Figure 6a). Remarkably, in situ neutron reflectometry shows that the hydrogen content in both cases proves to be linear with the optical signal (Figure 6b). In a wider perspective, the results on tantalum and hafnium illustrate that palladium-capped transition metals provide ample opportunities to design optical hydrogen sensors with desirable properties. 59,60



**Figure 6.** (a) Comparison of the sensing range and optical contrast for a Pd-capped 40 nm hafnium thin film (120 °C), a Pd-capped 40 nm tantalum thin film with a 4 nm Ti adhesion layer (120 °C) and a 40 nm  $Pd_{0.7}Au_{0.3}$  thin film with a 4 nm Ti adhesion layer (28 °C). The white-light transmission T was measured relative to that of the dehydrogenated reference state  $T_{\rm ref}$  (b) Hydrogen-to-metal ratio H/M as a function of the optical contrast as determined using *in situ* neutron reflectometry. Adapted with permission from ref 60. Copyright 2019 Elsevier.

# 3. SUMMARY AND OUTLOOK

As important as the production of  $\mathrm{CO}_2$ -free energy is, so is the motivation to develop efficient storage of renewable energies for mobile and stationary applications. There is no doubt that metal hydrides continue to attract the overall materials science community, and it is not only restrained to a specialized hydrogen field. This is mainly the case when it is the matter of coupled technologies with other systems such as fuel cells, heat management, and batteries.

Hydrogen is considered an energy carrier and its chemical energy can be converted into electricity through a chemical reaction with oxygen from a fuel cell. Therefore, coupling energy storage systems with renewable energy sources through an electrolyzer, which can transform electric energy into hydrogen chemical energy, is considered a high sustainable process of production and exploitation of renewable energies. Integrated systems are constituted by a metal hydride tank and a PEM fuel cell, in which the waste heat generated in the fuel cell is used to supply the necessary heat required for desorption of hydrogen from the tank. The field of application of the integrated power system is in combination with renewable sources: the hydrogen can be produced by electrolysis of water using the energy from a renewable source (e.g., photovoltaic); it is then stored and converted into electric energy by the proposed integrated power system, that allows energy storage in the form of hydrogen and its reuse when the renewable source is not available, for example, at night if solar power is exploited. The developed power system could replace batteries and could be applied in the case of a production plant not connected to the power grid, such as in remote areas. As an example, an integrated power system, showing a total energy production of 4.8 kW h, over more than 6 h of working activity, is reported in ref 4. In the SSH2S (Fuel Cell Coupled Solid-State Hydrogen Storage Tank) project, a solid-state hydrogen storage tank based on complex hydrides has been developed and it was fully integrated with a High-Temperature Proton Exchange Membrane (HT-PEM) fuel cell stack. The hydrogen storage tank was designed to feed a 1 kW HT-PEM stack for 2 h to be used for an Auxiliary Power Unit (APU).61

With respect to batteries, hydrides can be utilized as anodes with high capacity (e.g.,  $2 \text{ Ah} \cdot \text{g}^{-1}$  for MgH<sub>2</sub>). A lot of effort has been expended to improve the cyclability, and significant results have been reached in a solid-state battery with LiBH<sub>4</sub>

solid electrolyte. Demonstration of high-energy density fuel cells with suitable cathodes will be the challenge of upcoming research studies. 62,63 As mentioned for the beneficial contribution of electrodes, solid-state electrolytes based on borohydrides are a typical example that the battery community is now taking seriously along with the popular garnet-type solid electrolytes. 64,65 It has been demonstrated that the ionic conductivity is a prerequisite for application in batteries, but unfortunately it is not win; in fact, other important issues need to be tackled, such as chemical compatibility, interfaces, heterogeneity, and mechanical properties, so important for the cell engineering and design, in addition to the structural and volumetric changes during cycling. At first, borohydrides meet some of these criteria regarding conductivity and ductility, (thermo)chemistry, and low-density materials. Future research might be directed to the understanding and assessment of interfaces and physical and mechanical properties of the selected solid-electrolyte and electrodes. The specificity of the application may become a determining aspect in the selection of the suitable configuration. Substantial research efforts are being conducted to study new approaches toward the utilization of borohydrides and closo-type complex hydrides in composites. 66,67 Thanks to their ductility and ionic conductivity, borohydrides can be also employed as additives for binder-free solid-state batteries. Since the demonstration of LiBH<sub>4</sub> thin film growth,<sup>68</sup> this could be considered for mitigating the formation of dendrite and oxidation layers on the surface of lithium metal. Another direction is focused on the development of Mg<sup>2+</sup> conducting solid electrolytes for application in Mg batteries, which offer higher volumetric capacity compared to lithium at low cost. At present, the technology can be only possible at high-T owing to the low ionic conductivity and Mg<sup>2+</sup>-ion mobility.<sup>69</sup> In addition, metal hydrides can be utilized as optical hydrogen sensors for the detection of hydrogen at low pressure levels according to changes in the optical properties, which is a step forward regarding the increase of the safety for advanced hydrogenbased systems.

Lastly, compared to the traditional conferences for hydrogen community (MH, E-MRS, Gordon, etc.) there no doubt that IRSEC is a particular place to meet scientists and experts in the African context undergoing full energy boom. The eighth edition of IRSEC will continue the tradition of drawing the best scientists in the field of sustainable energy, which will be held in Tangier (Morocco), November 25–28, 2020. We thank the local organizers and students, the participants, and the speakers of this Special Session for their excellent contributions.

```
A. El Kharbachi © orcid.org/0000-0003-4332-1544
E. M. Dematteis
K. Shinzato
S. C. Stevenson
L. J. Bannenberg © orcid.org/0000-0001-8150-3694
M. Heere © orcid.org/0000-0002-7826-1425
C. Zlotea © orcid.org/0000-0002-4454-6991
P. Á. Szilágyi
J.-P. Bonnet
W. Grochala © orcid.org/0000-0001-7317-5547
D. H. Gregory
T. Ichikawa © orcid.org/0000-0003-3425-8758
M. Baricco © orcid.org/0000-0002-2856-9894
```

B. C. Hauback

### AUTHOR INFORMATION

Complete contact information is available at: https://pubs.acs.org/10.1021/acs.jpcc.0c01806

#### Notes

The authors declare no competing financial interest.

### ACKNOWLEDGMENTS

A.E.K. and B.C.H. acknowledge the Research Council of Norway (Grant agreement LiMBAT-244054) for financial support. This work contributes to the research performed at CELEST (Center for Electrochemical Energy Storage Ulm-Karlsruhe).

# REFERENCES

- (1) Belmonte, N.; Girgenti, V.; Florian, P.; Peano, C.; Luetto, C.; Rizzi, P.; Baricco, M. A Comparison of Energy Storage from Renewable Sources through Batteries and Fuel Cells: A Case Study in Turin, Italy. *Int. J. Hydrogen Energy* **2016**, *41*, 21427–21438.
- (2) Rahman, M. W.; Castellero, A.; Enzo, S.; Livraghi, S.; Giamello, E.; Baricco, M. Effect of Mg–Nb Oxides Addition on Hydrogen Sorption in Mgh2. *J. Alloys Compd.* **2011**, *509*, S438–S443.
- (3) Pinatel, E. R.; Palumbo, M.; Massimino, F.; Rizzi, P.; Baricco, M. Hydrogen Sorption in the Lani5-Xalx-H System ( $0 \le x \le 1$ ). *Intermetallics* **2015**, *62*, 7–16.
- (4) Rizzi, P.; Pinatel, E.; Luetto, C.; Florian, P.; Graizzaro, A.; Gagliano, S.; Baricco, M. Integration of a Pem Fuel Cell with a Metal Hydride Tank for Stationary Applications. *J. Alloys Compd.* **2015**, *645*, S338–S342.
- (5) Poletti, M. G.; Battezzati, L. Electronic and Thermodynamic Criteria for the Occurrence of High Entropy Alloys in Metallic Systems. *Acta Mater.* **2014**, *75*, 297–306.
- (6) Hycare Project. www.hycare-project.eu (accessed Feb 17, 2020).
- (7) Fuel Cells and Hydrogen Joint Undertaking. www.fch.europa.eu (accessed Feb 17, 2020).
- (8) Sarbu, I.; Sebarchievici, C. A Comprehensive Review of Thermal Energy Storage. *Sustainability* **2018**, *10*, 191.
- (9) Yavari, A. R.; LeMoulec, A.; de Castro, F. R.; Deledda, S.; Friedrichs, O.; Botta, W. J.; Vaughan, G.; Klassen, T.; Fernandez, A.; Kvick, Å Improvement in H-Sorption Kinetics of Mgh2 Powders by Using Fe Nanoparticles Generated by Reactive Fef3 Addition. *Scr. Mater.* 2005, *52*, 719–724.
- (10) Barkhordarian, G.; Klassen, T.; Bormann, R. Fast Hydrogen Sorption Kinetics of Nanocrystalline Mg Using Nb2o5 as Catalyst. *Scr. Mater.* **2003**, *49*, 213–217.
- (11) Hanada, N.; Ichikawa, T.; Hino, S.; Fujii, H. Remarkable Improvement of Hydrogen Sorption Kinetics in Magnesium Catalyzed with Nb2o5. *J. Alloys Compd.* **2006**, *420*, 46–49.
- (12) Shinzato, K.; Hamamoto, S.; Miyaoka, H.; Ichikawa, T. Room-Temperature Hydrogen Absorption of Titanium with Surface Modification by Organic Solvents. *J. Phys. Chem. C* **2019**, *123*, 19269–19274
- (13) Tsurui, N.; Goshome, K.; Hino, S.; Endo, N.; Maeda, T.; Miyaoka, H.; Ichikawa, T. Hydrogen Desorption Isobar Properties of Til.1CrMn at High Temperatures and Pressures. *Mater. Trans.* **2018**, 59, 855–857.
- (14) Selvaraj, S.; Jain, A.; Kumar, S.; Zhang, T.; Isobe, S.; Miyaoka, H.; Kojima, Y.; Ichikawa, T. Study of Cyclic Performance of V-Ti-Cr Alloys Employed for Hydrogen Compressor. *Int. J. Hydrogen Energy* **2018**, 43, 2881–2889.
- (15) Zeng, L.; Kawahito, K.; Ikeda, S.; Ichikawa, T.; Miyaoka, H.; Kojima, Y. Metal Hydride-Based Materials Towards High Performance Negative Electrodes for All-Solid-State Lithium-Ion Batteries. *Chem. Commun.* **2015**, *51*, 9773–9776.
- (16) Kawahito, K.; Zeng, L.; Ichikawa, T.; Miyaoka, H.; Kojima, Y. Electrochemical Performance of Titanium Hydride for Bulk-Type All-Solid-State Lithium-Ion Batteries. *Mater. Trans.* **2016**, *57*, 755–757.

- (17) Matsumura, Y.; Takagishi, K.; Miyaoka, H.; Ichikawa, T. Vanadium Hydride as Conversion Type Negative Electrode for All-Solid-State Lithium-Ion-Battery. *Mater. Trans.* **2019**, *60*, 2183–2187.
- (18) Yeh, J.-W.; Chen, S.-K.; Lin, S.-J.; Gan, J.-Y.; Chin, T.-S.; Shun, T.-T.; Tsau, C.-H.; Chang, S.-Y. Nanostructured High-Entropy Alloys with Multiple Principal Elements: Novel Alloy Design Concepts and Outcomes. *Adv. Eng. Mater.* **2004**, *6*, 299–303.
- (19) Ye, Y. F.; Wang, Q.; Lu, J.; Liu, C. T.; Yang, Y. High-Entropy Alloy: Challenges and Prospects. *Mater. Today* **2016**, *19*, 349–362.
- (20) Gao, M. C.; Miracle, D. B.; Maurice, D.; Yan, X.; Zhang, Y.; Hawk, J. A. High-Entropy Functional Materials. *J. Mater. Res.* **2018**, 33, 3138–3155.
- (21) Sahlberg, M.; Karlsson, D.; Zlotea, C.; Jansson, U. Superior Hydrogen Storage in High Entropy Alloys. Sci. Rep. 2016, 6, 36770.
- (22) Montero, J.; Zlotea, C.; Ek, G.; Crivello, J.-C.; Laversenne, L.; Sahlberg, M. Tivzrnb Multi-Principal-Element Alloy: Synthesis Optimization, Structural, and Hydrogen Sorption Properties. *Molecules* **2019**, 24, 2799.
- (23) Zlotea, C.; Sow, M. A.; Ek, G.; Couzinié, J. P.; Perrière, L.; Guillot, I.; Bourgon, J.; Møller, K. T.; Jensen, T. R.; Akiba, E.; et al. Hydrogen Sorption in Tizrnbhfta High Entropy Alloy. *J. Alloys Compd.* **2019**, 775, 667–674.
- (24) Cuevas, F. Ab Compounds. In Hydrogen Storage Materials; Burzo, E., Ed.; Springer-Verlag: Berlin, Heidelberg, 2018; Vol. 8, pp 40–72
- (25) Guéguen, A.; Latroche, M. Influence of the Addition of Vanadium on the Hydrogenation Properties of the Compounds Tife0.9vx and Tife0.8mn0.1vx (X = 0, 0.05 and 0.1). *J. Alloys Compd.* **2011**, *509*, 5562–5566.
- (26) Challet, S.; Latroche, M.; Heurtaux, F. Hydrogen Storage in Tife0.70+Xmn0.20-X ( $0 \le X \le 0.15$ ) and Tife0.70mn0.20-Yniy ( $0 \le Y \le 0.08$ ) Metallic Alloys. *Mater. Sci. Technol.* **2005**, 3, 13–21.
- (27) Xiang, Z.; Cao, D.; Lan, J.; Wang, W.; Broom, D. P. Multiscale Simulation and Modelling of Adsorptive Processes for Energy Gas Storage and Carbon Dioxide Capture in Porous Coordination Frameworks. *Energy Environ. Sci.* **2010**, *3*, 1469–1487.
- (28) Moon, H. R.; Lim, D.-W.; Suh, M. P. Fabrication of Metal Nanoparticles in Metal-Organic Frameworks. *Chem. Soc. Rev.* **2013**, 42, 1807–1824.
- (29) Meilikhov, M.; Yusenko, K.; Esken, D.; Turner, S.; Van Tendeloo, G.; Fischer, R. A. Metals@Mofs Loading Mofs with Metal Nanoparticles for Hybrid Functions. *Eur. J. Inorg. Chem.* **2010**, 2010, 3701–3714.
- (30) Rösler, C.; Fischer, R. A. Metal-Organic Frameworks as Hosts for Nanoparticles. *CrystEngComm* **2015**, *17*, 199–217.
- (31) Juan-Alcañiz, J.; Gascon, J.; Kapteijn, F. Metal—Organic Frameworks as Scaffolds for the Encapsulation of Active Species: State of the Art and Future Perspectives. *J. Mater. Chem.* **2012**, 22, 10102—10118.
- (32) Coupry, D. E.; Butson, J.; Petkov, P. S.; Saunders, M.; O'Donnell, K.; Kim, H.; Buckley, C.; Addicoat, M.; Heine, T.; Szilágyi, P. Á. Controlling Embedment and Surface Chemistry of Nanoclusters in Metal—Organic Frameworks. *Chem. Commun.* **2016**, 52, 5175—5178.
- (33) Szilágyi, P. A.; Rogers, D. M.; Zaiser, I.; Callini, E.; Turner, S.; Borgschulte, A.; Züttel, A.; Geerlings, H.; Hirscher, M.; Dam, B. Functionalised Metal—Organic Frameworks: A Novel Approach to Stabilising Single Metal Atoms. *J. Mater. Chem. A* **2017**, *5*, 15559—15566.
- (34) King, J.; Zhang, L.; Doszczeczko, S.; Sambalova, O.; Luo, H.; Rohman, F.; Phillips, O.; Borgschulte, A.; Hirscher, M.; Addicoat, M.; et al. How to Functionalise Metal—Organic Frameworks to Enable Guest Nanocluster Embedment. *J. Mater. Chem. A* **2020**, *8*, 4889.
- (35) Grochala, W.; Edwards, P. P. Thermal Decomposition of the Non-Interstitial Hydrides for the Storage and Production of Hydrogen. *Chem. Rev.* **2004**, *104*, 1283–1316.
- (36) Wegner, W.; Fijalkowski, K. J.; Grochala, W. A Low Temperature Pyrolytic Route to Amorphous Quasi-Hexagonal

- Boron Nitride from Hydrogen Rich (Nh4)3mg(Bh4)5. Dalton Trans 2020, 49, 336-342.
- (37) Lohstroh, W.; Heere, M. Structure and Dynamics of Borohydrides Studied by Neutron Scattering Techniques: A Review. *J. Phys. Soc. Jpn.* **2020**, 89, 051011.
- (38) Mohtadi, R.; Orimo, S.-i. The Renaissance of Hydrides as Energy Materials. *Nat. Rev. Mater.* **2017**, *2*, 16091.
- (39) Hadjixenophontos, E.; Dematteis, E. M.; Berti, N.; Wolczyk, A. R.; Huen, P.; Brighi, M.; Le, T. T.; Santoru, A.; Payandeh, S.; Peru, F.; et al. A Review of the Msca Itn Ecostore—Novel Complex Metal Hydrides for Efficient and Compact Storage of Renewable Energy as Hydrogen and Electricity. *Inorganics* 2020, 8, 17.
- (40) Mohtadi, R.; Matsui, M.; Arthur, T. S.; Hwang, S.-J. Magnesium Borohydride: From Hydrogen Storage to Magnesium Battery. *Angew. Chem., Int. Ed.* **2012**, *51*, 9780–9783.
- (41) Roedern, E.; Kühnel, R.-S.; Remhof, A.; Battaglia, C. Magnesium Ethylenediamine Borohydride as Solid-State Electrolyte for Magnesium Batteries. *Sci. Rep.* **2017**, *7*, 46189.
- (42) Burankova, T.; Roedern, E.; Maniadaki, A. E.; Hagemann, H.; Rentsch, D.; Łodziana, Z.; Battaglia, C.; Remhof, A.; Embs, J. P. Dynamics of the Coordination Complexes in a Solid-State Mg Electrolyte. *J. Phys. Chem. Lett.* **2018**, *9*, 6450–6455.
- (43) Le Ruyet, R.; Berthelot, R.; Salager, E.; Florian, P.; Fleutot, B.; Janot, R. Investigation of Mg(Bh4)(Nh2)-Based Composite Materials with Enhanced Mg2+ Ionic Conductivity. *J. Phys. Chem. C* **2019**, *123*, 10756–10763.
- (44) Filippov, S.; Grinderslev, J. B.; Andersson, M. S.; Armstrong, J.; Karlsson, M.; Jensen, T. R.; Klarbring, J.; Simak, S. I.; Häussermann, U. Analysis of Dihydrogen Bonding in Ammonium Borohydride. *J. Phys. Chem. C* **2019**, *123*, 28631–28639.
- (45) Heere, M.; Muhlbauer, M. J.; Schokel, A.; Knapp, M.; Ehrenberg, H.; Senyshyn, A. Energy Research with Neutrons (Erwin) and Installation of a Fast Neutron Powder Diffraction Option at the Mlz, Germany. *J. Appl. Crystallogr.* **2018**, *51*, 591–595.
- (46) Frommen, C.; Sørby, M.; Heere, M.; Humphries, T.; Olsen, J.; Hauback, B. Rare Earth Borohydrides—Crystal Structures and Thermal Properties. *Energies* **2017**, *10*, 2115.
- (47) Paskevicius, M.; Jepsen, L. H.; Schouwink, P.; Černý, R.; Ravnsbæk, D. B.; Filinchuk, Y.; Dornheim, M.; Besenbacher, F.; Jensen, T. R. Metal Borohydrides and Derivatives Synthesis, Structure and Properties. *Chem. Soc. Rev.* **2017**, *46*, 1565—1634.
- (48) Filinchuk, Y.; Chernyshov, D.; Nevidomskyy, A.; Dmitriev, V. High-Pressure Polymorphism as a Step Towards Destabilization of Libh4. *Angew. Chem., Int. Ed.* **2008**, 47, 529–532.
- (49) Cascallana-Matias, I.; Keen, D. A.; Cussen, E. J.; Gregory, D. H. Phase Behavior in the Libh4—Libr System and Structure of the Anion-Stabilized Fast Ionic, High Temperature Phase. *Chem. Mater.* **2015**, 27, 7780—7787.
- (50) Matsuo, M.; Nakamori, Y.; Orimo, S.-i.; Maekawa, H.; Takamura, H. Lithium Superionic Conduction in Lithium Borohydride Accompanied by Structural Transition. *Appl. Phys. Lett.* **2007**, *91*, 224103.
- (51) Oumellal, Y.; Rougier, A.; Nazri, G. A.; Tarascon, J. M.; Aymard, L. Metal Hydrides for Lithium-Ion Batteries. *Nat. Mater.* **2008**, *7*, 916–921.
- (52) Aymard, L.; Oumellal, Y.; Bonnet, J.-P. Metal Hydrides: An Innovative and Challenging Conversion Reaction Anode for Lithium-Ion Batteries. *Beilstein J. Nanotechnol.* **2015**, *6*, 1821–1839.
- (53) El kharbachi, A.; Hu, Y.; Sørby, M. H.; Vullum, P. E.; Mæhlen, J. P.; Fjellvåg, H.; Hauback, B. C. Understanding Capacity Fading of Mgh2 Conversion-Type Anodes Via Structural Morphology Changes and Electrochemical Impedance. *J. Phys. Chem. C* **2018**, *122*, 8750–8759.
- (54) El kharbachi, A.; Hu, Y.; Sørby, M. H.; Mæhlen, J. P.; Vullum, P. E.; Fjellvåg, H.; Hauback, B. C. Reversibility of Metal-Hydride Anodes in All-Solid-State Lithium Secondary Battery Operating at Room Temperature. *Solid State Ionics* **2018**, *317*, 263–267.
- (55) El Kharbachi, A.; Uesato, H.; Kawai, H.; Wenner, S.; Miyaoka, H.; Sørby, M. H.; Fjellvåg, H.; Ichikawa, T.; Hauback, B. C. Mgh2—

- Coo: A Conversion-Type Composite Electrode for Libh4-Based All-Solid-State Lithium Ion Batteries. RSC Adv. 2018, 8, 23468–23474.
- (56) El kharbachi, A.; Hu, Y.; Yoshida, K.; Vajeeston, P.; Kim, S.; Sørby, M. H.; Orimo, S.-i.; Fjellvåg, H.; Hauback, B. C. Lithium Ionic Conduction in Composites of Li(Bh4)0.75i0.25 and Amorphous 0.75li2s·0.25p2s5 for Battery Applications. *Electrochim. Acta* **2018**, 278, 332–339.
- (57) Bannenberg, L. J.; Boelsma, C.; Asano, K.; Schreuders, H.; Dam, B. Metal Hydride Based Optical Hydrogen Sensors. *J. Phys. Soc. Jpn.* **2020**, *89*, 051003.
- (58) Bannenberg, L. J.; Nugroho, F. A. A.; Schreuders, H.; Norder, B.; Trinh, T. T.; Steinke, N.-J.; van Well, A. A.; Langhammer, C.; Dam, B. Direct Comparison of Pdau Alloy Thin Films and Nanoparticles Upon Hydrogen Exposure. ACS Appl. Mater. Interfaces 2019, 11, 15489–15497.
- (59) Boelsma, C.; Bannenberg, L. J.; van Setten, M. J.; Steinke, N. J.; van Well, A. A.; Dam, B. Hafnium—an Optical Hydrogen Sensor Spanning Six Orders in Pressure. *Nat. Commun.* **2017**, *8*, 15718.
- (60) Bannenberg, L. J.; Boelsma, C.; Schreuders, H.; Francke, S.; Steinke, N. J.; van Well, A. A.; Dam, B. Optical Hydrogen Sensing Beyond Palladium: Hafnium and Tantalum as Effective Sensing Materials. Sens. Actuators, B 2019, 283, 538–548.
- (61) Baricco, M.; Bang, M.; Fichtner, M.; Hauback, B.; Linder, M.; Luetto, C.; Moretto, P.; Sgroi, M. Ssh2s: Hydrogen Storage in Complex Hydrides for an Auxiliary Power Unit Based on High Temperature Proton Exchange Membrane Fuel Cells. *J. Power Sources* **2017**, 342, 853–860.
- (62) Latroche, M.; Blanchard, D.; Cuevas, F.; El Kharbachi, A.; Hauback, B. C.; Jensen, T. R.; de Jongh, P. E.; Kim, S.; Nazer, N. S.; Ngene, P.; et al. Full-Cell Hydride-Based Solid-State Li Batteries for Energy Storage. *Int. J. Hydrogen Energy* **2019**, 44, 7875–7887.
- (63) El Kharbachi, A.; Zavorotynska, O.; Latroche, M.; Cuevas, F.; Yartys, V.; Fichtner, M. Exploits, Advances and Challenges Benefiting Beyond Li-Ion Battery Technologies. *J. Alloys Compd.* **2020**, 817, 153261.
- (64) Liu, Z.; Xiang, M.; Zhang, Y.; Shao, H.; Zhu, Y.; Guo, X.; Li, L.; Wang, H.; Liu, W. Lithium Migration Pathways at the Composite Interface of Libh4 and Two-Dimensional Mos2 Enabling Superior Ionic Conductivity at Room Temperature. *Phys. Chem. Chem. Phys.* **2020**, *22*, 4096–4105.
- (65) Zettl, R.; de Kort, L.; Gombotz, M.; Wilkening, H. M. R.; de Jongh, P. E.; Ngene, P. Combined Effects of Anion Substitution and Nanoconfinement on the Ionic Conductivity of Li-Based Complex Hydrides. J. Phys. Chem. C 2020, 124, 2806–2816.
- (66) Lefevr, J.; Cervini, L.; Griffin, J. M.; Blanchard, D. Lithium Conductivity and Ions Dynamics in Libh4/Sio2 Solid Electrolytes Studied by Solid-State Nmr and Quasi-Elastic Neutron Scattering and Applied in Lithium—Sulfur Batteries. *J. Phys. Chem. C* **2018**, *122*, 15264—15275.
- (67) Kim, S.; Oguchi, H.; Toyama, N.; Sato, T.; Takagi, S.; Otomo, T.; Arunkumar, D.; Kuwata, N.; Kawamura, J.; Orimo, S.-i. A Complex Hydride Lithium Superionic Conductor for High-Energy-Density All-Solid-State Lithium Metal Batteries. *Nat. Commun.* 2019, 10, 1081.
- (68) Oguchi, H.; Kim, S.; Maruyama, S.; Horisawa, Y.; Takagi, S.; Sato, T.; Shimizu, R.; Matsumoto, Y.; Hitosugi, T.; Orimo, S.-i. Epitaxial Film Growth of Libh4 Via Molecular Unit Evaporation. *ACS Appl. Electron. Mater.* **2019**, *1*, 1792–1796.
- (69) Zavorotynska, O.; El-Kharbachi, A.; Deledda, S.; Hauback, B. C. Recent Progress in Magnesium Borohydride Mg(Bh4)2: Fundamentals and Applications for Energy Storage. *Int. J. Hydrogen Energy* **2016**, *41*, 14387–14403.