

Regular Article - Theoretical Physics

# Heavy quarks in polarised deep-inelastic scattering at the electron-ion collider

Felix Hekhorn<sup>1,2,3</sup>, Giacomo Magni<sup>4,5</sup>, Emanuele R. Nocera<sup>6,a</sup>, Tanjona R. Rabemananjara<sup>4,5</sup>, Juan Rojo<sup>4,5</sup>, Adrianne Schaus<sup>4,5</sup>, Roy Stegeman<sup>7</sup>

Received: 22 January 2024 / Accepted: 3 February 2024 © The Author(s) 2024

**Abstract** We extend the FONLL general-mass variable-flavour-number scheme to the case of longitudinally polarised DIS structure functions, accounting for perturbative corrections up to  $\mathcal{O}\left(\alpha_s^2\right)$ . We quantify the impact of charm quark mass and higher-order perturbative corrections on projected measurements of inclusive and charm-tagged longitudinal asymmetries at the Electron-Ion Collider (EIC) and at the Electron-ion collider in China (EicC). We demonstrate how the inclusion of these corrections is essential to compute predictions with an accuracy that matches the projected precision of the measurements. The computation is made publicly available through the open-source EKO and YADISM programs.

#### **Contents**

1	Introduction
2	Polarised structure functions in a general-mass scheme
	2.1 Polarised structure functions revisited
	2.2 The FONLL scheme for polarised structure function
	2.3 Numerical results
	2.3.1 Polarised PDFs
	2.3.2 $Q^2$ dependence
	2.3.3 Perturbative stability and PDF dependence
3	Charm mass effects in polarised DIS at electron-ion
3	colliders
	3.1 Observables and pseudodata sets
	3.2 Theoretical predictions

Published online: 26 February 2024

3.3 Comparisons with EIC and EicC projections						
3.3.1 Inclusive double-spin asymmetry						
3.3.2 Charm photo-absorption longitudinal asym-						
metry						
4 Summary						
A Polarised DGLAP evolution						
B Target mass corrections in polarised DIS						
References						

#### 1 Introduction

The production of charm quarks in unpolarised deep-inelastic scattering (DIS) contributes significantly to the inclusive structure functions measured by HERA [1,2]. In particular, it can amount to up to 25% at small values of the proton momentum fraction x and at small to moderate values of the momentum transfer  $Q^2$ . The accurate determination of parton distribution functions (PDFs) [3–5] from experimental data therefore requires to include charm mass effects in the computation of DIS cross sections. Indeed, all modern PDF determinations [1,6–9] account for these effects either with the fixed-flavour-number (FFN) scheme [10] or with a general-mass variable-flavour-number (GM-VFN) scheme [11–13]. The latter combines power-suppressed mass corrections proportional to  $m_c^2/Q^2$  with resummation of collinear logarithms of the form  $\ln(Q^2/m_c^2)$ , where  $m_c$  is the charm quark mass. GM-VFN schemes provide an accurate description of charm structure functions for all values of  $Q^2$ .

The production of charm quarks in polarised DIS is in principle subject to similar considerations. Until now, however,



<sup>&</sup>lt;sup>1</sup> Tif Lab, Dipartimento di Fisica, Università di Milano and INFN, Sezione di Milano, Via Celoria 16, 20133 Milan, Italy

<sup>&</sup>lt;sup>2</sup> Department of Physics, University of Jyvaskyla, P.O. Box 35, Jyvaskyla 40014, Finland

<sup>&</sup>lt;sup>3</sup> Helsinki Institute of Physics, University of Helsinki, P.O. Box 64, Helsinki 00014, Finland

<sup>&</sup>lt;sup>4</sup> Department of Physics and Astronomy, Vrije Universiteit, 1081 HV Amsterdam, The Netherlands

<sup>&</sup>lt;sup>5</sup> Nikhef Theory Group, Science Park 105, 1098 XG Amsterdam, The Netherlands

<sup>&</sup>lt;sup>6</sup> Dipartimento di Fisica, Università degli Studi di Torino and INFN, Sezione di Torino, Via Pietro Giuria 1, 10125 Turin, Italy

<sup>&</sup>lt;sup>7</sup> The Higgs Centre for Theoretical Physics, University of Edinburgh, JCMB, KB, Mayfield Rd, Edinburgh EH9 3JZ, Scotland

<sup>&</sup>lt;sup>a</sup> e-mail: emanueleroberto.nocera@unito.it (corresponding author)

189 Page 2 of 21 Eur. Phys. J. C (2024) 84:189

a zero-mass variable flavour number (ZM-VFN) scheme, whereby charm production is modelled in terms of a massless charm PDF, has been used in all modern polarised PDF determinations [14–17]. The reason being that charm mass effects are small in the kinematic region covered by the available polarised DIS datasets, which furthermore are less precise than their unpolarised counterparts.

This state of affairs will change with the upcoming Electron-Ion Collider [18], which is expected to start taking data in the 2030s. The EIC will be sensitive to polarised DIS structure functions and asymmetries down to  $x \sim 10^{-4}$  for both inclusive and charm-tagged measurements with unprecedented precision. Similar considerations apply to the proposed Electron-ion collider in China (EicC) [19]. The theoretical interpretation of these upcoming high-precision measurements demands, in analogy with the unpolarised case, to properly account for charm mass effects and higher-order perturbative corrections.

The goal of this paper is to present a unified computational framework in which longitudinally polarised structure functions, cross sections, and asymmetries can be determined using a state-of-the-art treatment of higher-order QCD and charm-quark corrections. In particular, this is achieved by extending the FONLL GM-VFN scheme, developed for unpolarised DIS in [12,20], to the polarised case. The FONLL scheme matches the massive fixed-flavour computation, accurate when  $Q^2 \sim m_c^2$ , with the massless computation, accurate when  $Q^2 \gg m_c^2$ . Our computational framework is made available through the open-source EKO [21] and YADISM [22] software.

We deploy this framework to evaluate predictions for inclusive and charm-tagged longitudinally polarised asymmetries in the kinematic region covered by the EIC and EicC. We specifically quantify the impact of including higher-order and charm-quark corrections in the computation, and we demonstrate their comparative relevance to properly match the expected precision of these measurements. The theoretical accuracy of our framework therefore represents an important input to analyse future EIC and EicC data, in particular to determine polarised PDFs.

The outline of this paper is as follows. In Sect. 2 we summarise the theoretical framework underpinning the calculation of massless and massive polarised structure functions up to  $\mathcal{O}\left(\alpha_s^2\right)$  accuracy, and discuss their combination into the FONLL scheme. In Sect. 3 we assess the phenomenological relevance of heavy quark mass effects and higher-order QCD corrections on predictions for inclusive and charmtagged longitudinally polarised asymmetries at the EIC and EicC. In particular, we compare these corrections to the projected experimental uncertainties for these observables. A summary is provided in Sect. 4. The paper is supplemented with two appendices. Appendix A presents a benchmark of the implementation of polarised DGLAP evolution in EKO

against PEGASUS [23]. Appendix B revisits the role of target mass corrections in polarised structure functions, and compares their impact with that associated with heavy quark and higher-order corrections.

# 2 Polarised structure functions in a general-mass scheme

In this section we discuss how the FONLL scheme can be extended to the polarised case. We first review the definition of polarised structure functions. We then discuss the details of the FONLL scheme in the polarised case and its implementation in EKO and YADISM. We finally present numerical results in different regions of x and  $Q^2$  to validate the implementation of the scheme, and highlight the role played by charm mass effects, by higher-order corrections, and by the choice of input polarised PDFs.

#### 2.1 Polarised structure functions revisited

Let us consider lepton-proton polarised DIS where both the lepton and the proton beams are longitudinally polarised. The differential cross section can be expressed in terms of the polarised structure functions  $g_1$ ,  $g_L$ , and  $g_4$  as

$$\begin{split} \frac{d^2 \Delta \sigma^j(x, Q^2)}{dx dy} &= \frac{4\pi \alpha^2}{xyQ^2} \xi^j \left\{ -\left[ 1 + (1-y)^2 \right] g_4^j(x, Q^2) \right. \\ &+ y^2 g_L^j(x, Q^2) + (-1)^p 2x \left[ 1 - (1-y)^2 \right] \\ &\times g_1^j(x, Q^2) \right\}, \end{split} \tag{2.1}$$

with p=1 for leptons and p=0 for anti-leptons. The index j distinguishes charged current (CC) interactions, with  $\xi^{\rm CC}=2$ , from neutral current (NC) interactions, with  $\xi^{\rm NC}=1$ . The inelasticity y is given by  $y=Q^2/(2xm_NE_\ell)$  for fixed-target scattering and  $y=Q^2/xs$  for collider scattering;  $m_N$  is the proton mass,  $E_\ell$  is the lepton beam energy, and s is the square of the centre-of-mass energy. In Eq. (2.1), we neglect the polarised structure functions  $g_2$  and  $g_3$ , which are suppressed by powers of  $W^2/Q^2$ , with W being the invariant mass of the hadronic final state.

Provided  $Q^2$  is large enough, polarised structure functions can be factorised as a convolution between perturbative polarised coefficient functions,  $\Delta C_{i,k}^j(x,\alpha_s)$ , and nonperturbative, process-independent polarised PDFs,  $\Delta q_k(x,Q^2)$  (for quarks), and  $\Delta g(x,Q^2)$  (for the gluon). These polarised PDFs are defined as the difference between the PDFs of partons with the same and with the opposite helicity as compared to the direction of the proton spin, e.g. for quarks



Eur. Phys. J. C (2024) 84:189 Page 3 of 21 189

$$\Delta q_k(x, Q^2) = q_k^{\uparrow\uparrow}(x, Q^2) - q_k^{\uparrow\downarrow}(x, Q^2), \qquad (2.2)$$

and likewise for the gluon, where the first arrow indicates the direction of the proton spin and the second the partonic helicity. As reviewed in Appendix A, these polarised PDFs satisfy polarised DGLAP evolution equations in analogy with their unpolarised counterparts. At leading twist, this factorised convolution for the polarised structure functions reads

$$\begin{split} g_{1}^{j}(x,Q^{2}) &= \int_{x}^{1} \frac{dz}{z} \bigg[ \sum_{k=1}^{n_{f}} \Delta q_{k}^{+} \left( \frac{x}{z}, Q^{2} \right) \Delta C_{1,k}^{j}(z,\alpha_{s}) \\ &+ \Delta g \left( \frac{x}{z}, Q^{2} \right) \Delta C_{1,g}^{j}(z,\alpha_{s}) \bigg], \\ g_{i}^{j}(x,Q^{2}) &= \int_{x}^{1} \frac{dz}{z} \bigg[ \sum_{k=1}^{n_{f}} \Delta q_{k}^{-} \left( \frac{x}{z}, Q^{2} \right) \Delta C_{i,k}^{j}(z,\alpha_{s}) \bigg], \\ i &= 4, L, \end{split}$$

$$(2.3)$$

with  $n_f$  the number of active quark flavours and  $\Delta q_k^{\pm} = \Delta q_k \pm \Delta \bar{q}_k$  defining the usual sea and valence quark flavour combinations. Being leading-twist, Eq. (2.3) does not include target mass corrections (TMCs), which are reviewed in Appendix B.

The dominant contribution to the double differential cross section Eq. (2.1) is provided by the parity-conserving  $g_1$  structure function. Therefore, we will henceforth focus only on this specific structure function. Furthermore, we restrict ourselves to the electromagnetic case, in which a virtual photon is exchanged in the hard scattering. Nevertheless, our discussion can be generalised to the other polarised structure functions.

Rearranging the quark PDFs in linear combinations which are convenient for DGLAP evolution, see Appendix A, the structure function  $g_1$  can be expressed as

$$g_{1}(x, Q^{2}) = \left(\frac{1}{n_{f}} \sum_{k=1}^{n_{f}} e_{q_{k}}^{2}\right) \int_{x}^{1} \frac{dz}{z} \left[\Delta \Sigma \left(\frac{x}{z}, Q^{2}\right) \Delta C_{1}^{PS} \right]$$

$$\times (z, \alpha_{s}) + \Delta g \left(\frac{x}{z}, Q^{2}\right) \Delta C_{1,g}(z, \alpha_{s})$$

$$+ \sum_{k=1}^{n_{f}} e_{q_{k}}^{2} \int_{x}^{1} \frac{dz}{z} \Delta q_{k}^{+} \left(\frac{x}{z}, Q^{2}\right) \Delta C_{1}^{NS}(z, \alpha_{s}),$$

$$(2.4)$$

where  $e_{q_k}$  is the fractional quark charge. The polarised structure function  $g_1(x,Q^2)$  is therefore decomposed into three contributions proportional to the quark non-singlet (NS), gluon, and quark pure singlet (PS) coefficient functions. The latter is defined as the difference between the singlet (S) and NS coefficient functions,  $\Delta C_1^{\rm PS} = \Delta C_1^{\rm NS} - \Delta C_1^{\rm NS}$ .

Equation (2.4) assumes that all active quarks at the scale  $Q^2$  can be treated as massless. However, quark mass effects cannot be neglected when the value of  $Q^2$  is close to the value of a heavy quark mass  $m_h$ . Such effects can be included by modifying the expressions for the coefficient functions, so that  $g_1$  reads as

$$g_{1}(x, Q^{2}, m_{h}^{2}) = \left(\frac{1}{n_{f}} \sum_{k=1}^{n_{f}} e_{q_{k}}^{2}\right) \int_{x}^{1} \frac{dz}{z} \left[\Delta \Sigma \left(\frac{x}{z}, Q^{2}\right) \Delta C_{1}^{PS} \times \left(z, \alpha_{s}, \frac{m_{h}^{2}}{Q^{2}}\right) + \Delta g \left(\frac{x}{z}, Q^{2}\right) \Delta C_{1,g} \left(z, \alpha_{s}, \frac{m_{h}^{2}}{Q^{2}}\right)\right] + \sum_{k=1}^{n_{f}} e_{q_{k}}^{2} \int_{x}^{1} \frac{dz}{z} \Delta q_{k}^{+} \left(\frac{x}{z}, Q^{2}\right) \Delta C_{1}^{NS} \times \left(z, \alpha_{s}, \frac{m_{h}^{2}}{Q^{2}}\right).$$

$$(2.5)$$

The polarised structure function is then recast into light, heavy, and light-heavy contributions

$$g_1(x, Q^2, m_h^2) = g_1^{(\ell)}(x, Q^2) + g_1^{(h)}(x, Q^2, m_h^2/Q^2) + g_1^{(\ell h)}(x, Q^2, m_h^2/Q^2),$$
(2.6)

where  $g_1^{(\ell)}$  indicates the contributions from diagrams where only light quark lines are present,  $g_1^{(h)}$  those from diagrams where the heavy quark couples to the virtual gauge boson, and  $g_1^{(\ell h)}$  those which contain heavy quark lines but where a light quark couples to the virtual boson.

The separation between light and heavy structure functions in Eq. (2.6) is hence affected by an ambiguity concerning in which category one should assign the  $g_1^{(\ell h)}$  contribution, involving heavy quarks in the final state but where only light quarks couple to the virtual boson. This ambiguity is irrelevant for the inclusive structure function, but it affects the heavy quark structure functions.

The case of charm production is of particular phenomenological interest. The experimental definition of the charm structure function  $g_1^c$  is based on tagging charm quarks (or charmed hadrons) in the final state, hence it would include  $g_1^{(\ell h)}$ . However, the theoretical infrared-safe definition of  $g_1^c$  coincides with  $g_1^{(h)}$ , and contains only diagrams where the charm quark couples with the virtual boson. Here we adopt the same convention as in [12], and define the charm structure function exclusively in terms of  $g_1^{(h)}$ , while the  $g_1^{(\ell h)}$  contribution enters only the total structure function. The latter term is non-zero only starting at  $\mathcal{O}\left(\alpha_s^2\right)$  and is small in the region relevant for both current and future measurements. In the  $n_f=3$  massive scheme, the charm structure function at



189 Page 4 of 21 Eur. Phys. J. C (2024) 84:189

**Table 1** Overview of polarised neutral-current DIS coefficient functions available in the literature and implemented in YADISM (blue), available in the literature (only for  $g_1$ ), but not implemented in YADISM (yellow), and not available in the literature (red). For each perturbative order (NLO, NNLO, and N³LO) we indicate the light-to-light ("light"), light-to-heavy ("heavy"), heavy-to-heavy ("intrinsic"), and "asymptotic" ( $Q^2 \gg m_h^2$  limit) coefficients functions which have been implemented and benchmarked

	light	heavy	intrinsic	asymptotic
NLO	1	1	X	<b>✓</b>
NNLO	1	✓	X	✓
$N^3LO$	<b>(</b> ✓)	X	X	<b>(</b> ✓)

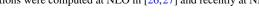
the first non-trivial order is expressed in terms of the gluon polarised PDF,

$$g_1^c(x, Q^2, m_c^2) = e_c^2 \int_x^1 \frac{dz}{z} \Delta g\left(\frac{x}{z}, Q^2\right) \Delta C_{1,g}^c\left(z, \alpha_s, \frac{m_c^2}{Q^2}\right),$$
(2.7)

with the first non-zero term of the gluon coefficient function  $\Delta C_{1,g}$  being  $\mathcal{O}(\alpha_s)$ .

The massless coefficient functions entering the polarised structure function  $g_1$ , Eq. (2.4), have been computed at NNLO in [24] and recently at N<sup>3</sup>LO in [25]. The massive coefficient functions entering Eq. (2.5) are available up to  $\mathcal{O}(\alpha_s^2)$  [29] together with their corresponding asymptotic limit  $Q^2 \gg m_h^2$  [30–35]. In Table 1 we summarise which polarised neutral-current DIS coefficient functions are available in the literature and which we have implemented in YADISM. For each perturbative order (NLO, NNLO, and N<sup>3</sup>LO) we indicate the light-to-light ("light"), light-to-heavy ("heavy"), heavy-to-heavy ("intrinsic"), and "asymptotic"  $(Q^2 \gg m_h^2)$  contributions. As we will see next, all the perturbative ingredients required to implement FONLL at  $\mathcal{O}(\alpha_s^2)$  are available and implemented. Whereas, in principle, Eq. (2.7) could be extended to account for a polarised intrinsic charm component, as done for the unpolarised case [36], we neglect it here and set it to zero. The implementation of the massless polarised coefficient functions and structure functions in YADISM has been benchmarked against APFEL[37] and APFEL++[38] up to  $\mathcal{O}(\alpha_s^2)$ , finding satisfactory agreement [22].

For the other polarised structure functions, massless coefficient functions were computed at NLO in [26,27] and recently at NNLO in [28].





2.2 The FONLL scheme for polarised structure functions

The FONLL scheme was originally proposed in [39] to account for heavy quark mass effects in D- and B-meson production in hadronic collisions, and was later generalised to unpolarised DIS [12], eventually taking into account an intrinsic charm contribution [20]. The basic idea underlying FONLL is best exemplified in the case of charm quark mass effects. There FONLL combines the massive (three-flavor-number, 3FN) and massless (four-flavornumber, 4FN) schemes through a suitable matching procedure. Since both the 3FN and the 4FN schemes are well defined factorisation schemes, the FONLL framework has the advantage that it can be generally applied to any (un)polarised electro- and hadro-production processes without the need to rely on alternative factorisation schemes. Whereas henceforth we will focus on charm, the discussion can be readily generalised to the case of bottom, as well as to that of multiple heavy quarks.

In analogy with the unpolarised case, a generic polarised structure function in the FONLL scheme with four active quarks can be written as:

$$g^{\text{FONLL}}(x, Q^2) = g^{[4]}(x, Q^2) + g^{[3]}(x, Q^2) - g^{[3,0]}(x, Q^2),$$
(2.8)

where the 3FN- and 4FN-scheme structure functions are respectively given by:

$$g^{[3]}(x, Q^{2}) = \int_{x}^{1} \frac{dz}{z} \sum_{i=g,q,\bar{q}} \Delta f_{i}^{[3]} \left(\frac{x}{z}, Q^{2}\right) \times \Delta C_{i}^{[3]} \left(z, \alpha_{s}^{[3]}, \frac{m_{c}^{2}}{Q^{2}}\right), \qquad (2.9)$$

$$g^{[4]}(x, Q^{2}) = \int_{x}^{1} \frac{dz}{z} \sum_{i=g,q,\bar{q},c,\bar{c}} \Delta f_{i}^{[4]} \left(\frac{x}{z}, Q^{2}\right) \times \Delta C_{i}^{[4]} \left(z, \alpha_{s}^{[4]}\right), \qquad (2.10)$$

with q and c denoting the light quarks and the charm quark, respectively. The PDFs and strong coupling entering the 3FN structure function in Eq. (2.8) can be expressed in terms of their 4FN counterparts, by means of the matching relations provided below. The asymptotic limit ( $Q^2 \gg m_c^2$ ) of the massive calculation,  $g^{[3,0]}$ , ensures that terms appearing in both the 3FN and 4FN schemes cancel out for virtualities much higher than that charm quark mass, and it is given by

$$g^{[3,0]}(x,Q^2) = \int_x^1 \frac{dz}{z} \sum_{i=g,q,\bar{q}} \Delta f_i^{[3]} \left(\frac{x}{z}, Q^2\right) \Delta C_i^{[3,0]} \times \left(z, \alpha_s^{[3]}, \log \frac{m_c^2}{Q^2}\right), \tag{2.11}$$

Eur. Phys. J. C (2024) 84:189 Page 5 of 21 189

where  $\Delta C_i^{[3,0]}$  is the massless (asymptotic) limit of the polarised massive coefficient function, in which only the collinear logarithms  $\log(m_c^2/Q^2)$  are retained and mass-suppressed terms are neglected.

As pointed out in [12], there is some flexibility in choosing the perturbative accuracy at which heavy quark mass terms are included in the 3FN and 4FN schemes. In particular, three different variants can be considered: FONLL-A, in which both 3FN and 4FN expressions are computed at  $\mathcal{O}(\alpha_s)$ ; FONLL-B, in which the 3FN expression is computed at  $\mathcal{O}(\alpha_s^2)$  while the 4FN is computed at  $\mathcal{O}(\alpha_s^2)$ ; and FONLL-C, in which both 3FN and 4FN expressions are computed at  $\mathcal{O}(\alpha_s^2)$ .

It is clear from Eq. (2.8) that in the asymptotic limit the FONLL expression reduces to the 4FN scheme owing to the fact that the difference term  $(g^{[3]} - g^{[3,0]})$  vanishes by construction. On the other hand, in the threshold region  $m_c^2 \sim Q^2$ , the difference term  $g^{[d]} \equiv (g^{[4]} - g^{[3,0]})$  vanishes only up to higher-order perturbative corrections, which can be numerically large. Different options are available to reduce the impact of a non-vanishing value of  $g^{[d]}$  near the threshold region so that the 3FN calculation is recovered. One option, known as  $\chi$ -scaling, consists in replacing the lower integration limit x in the convolutions entering  $g^{[d]}$ , namely Eqs. (2.10) and (2.11), with a scaling variable  $\chi = \chi(1 + 4m_c^2/Q^2)$ , motivated by the physical threshold for charm quark pair production.

In FONLL, one adopts instead a damping prescription, which is based on rewriting Eq. (2.8) as

$$g^{\text{FONLL}}(x, Q^2) = g^{[3]}(x, Q^2) + D\left(\frac{m_c^2}{Q^2}\right) g^{[d]}(x, Q^2),$$

$$D\left(\frac{m_c^2}{Q^2}\right) \equiv \Theta\left(Q^2 - m_c^2\right) \left(1 - \frac{m_c^2}{Q^2}\right)^2. \tag{2.12}$$

The definition of the damping factor D in Eq. (2.12) ensures that the difference term  $g^{[d]}$ , formally of higher order, is suppressed close to the threshold region  $m_c^2 \sim Q^2$ , without affecting the required cancellation between  $g^{[3]}$  and  $g^{[3,0]}$  in the asymptotic limit  $Q^2 \gg m_c^2$ . In this work, when presenting results for the polarised FONLL structure functions, we adopt the threshold damping prescription Eq. (2.12). For unpolarised structure functions, the numerical impact of this threshold damping prescription is large in FONLL-A, and otherwise small in FONLL-B and FONLL-C. In the polarised case, instead, one finds minimal effects of the damping prescription for all FONLL variants.

The two expressions in Eqs. (2.9) and (2.10) are alternative definitions of the polarised structure functions that depend on the PDFs and strong coupling. As mentioned previously, in order to evaluate the FONLL expression in Eq. (2.8), the massive 3FN structure function needs to be expressed in terms of

 $\Delta f_i^{[4]}$  and  $\alpha_s^{[4]}$ . The relations between the PDFs and strong coupling in the two schemes are defined at some fixed matching scale  $\mu_c$  and the corresponding results at a generic scale  $Q^2 \neq \mu_c^2$  can be obtained using the DGLAP evolution equations, see Appendix A. These matching conditions are given by

$$\alpha_s^{[4]}(\mu_c^2) = \alpha_s^{[3]}(\mu_c^2) + \sum_{n=2}^{\infty} c_n \left(\alpha_s^{[3]}(\mu_c^2)\right)^n, \qquad (2.13)$$

$$\Delta f_i^{[4]}(x, \mu_c^2) = \int_x^1 \frac{dz}{z} \sum_{j=g,q,\bar{q}} \Delta f_j^{[3]} \left(\frac{x}{z}, \mu_c^2\right) \Delta K_{ij}$$

$$\times \left(z, \alpha_s^{[4]}(\mu_c^2), \frac{\mu_c^2}{m_c^2}\right). \qquad (2.14)$$

Note that although it is customary to match at the charm mass scale,  $\mu_C = m_C$ , this is not required.

The matching coefficients  $c_n$  in Eq. (2.13) for the strong coupling are known up to four loops [40]. The polarised matching coefficients  $\Delta K_{ij}$  in Eq. (2.14) admit a perturbative expansion in  $\alpha_s^{[4]}$  whose terms in the series are computed by comparing the computations of the coefficient functions in the 3FNS and 4FNS. The components of  $\Delta K_{ij}$  for any values of i and j are known up to  $\mathcal{O}(\alpha_s^2)$  [34]. The expression of the zeroth order matching coefficients are trivial,  $\Delta K_{ij}^{(0)} = \delta_{ij}$ . At  $\mathcal{O}(\alpha_s)$ , only  $\Delta K_{ij}^{(1)}$  components with  $i = g, c, \bar{c}$  and j = g contribute, while all other components that involve quark lines are nonzero only starting at  $\mathcal{O}(\alpha_s^2)$ .

#### 2.3 Numerical results

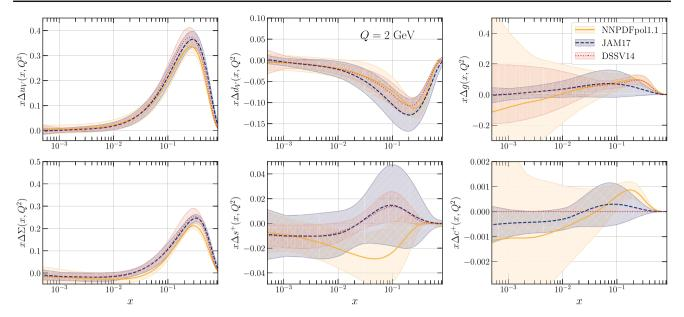
The formalism described in Sect. 2.2 together with the theoretical ingredients listed in Sect. 2.1 has been implemented in YADISM, enabling the calculation of FONLL polarised structure functions at  $\mathcal{O}(\alpha_s)$  and  $\mathcal{O}(\alpha_s^2)$ . In the following we present numerical results for the polarised structure function  $g_1$  and  $g_1^c$ . After a review of the features of the current polarised PDF sets, we check their expected  $Q^2$  behaviour, their perturbative stability, and their dependence on the input polarised PDF set.

#### 2.3.1 Polarised PDFs

We present results for FONLL structure functions using alternately two different determinations of polarised PDFs: NNPDFpol1.1 [14] and JAM17 [17]. These two PDF sets are compared in Fig. 1 at  $Q=2~{\rm GeV}$  as a function of x, where the error bands indicate the 68% CL PDF uncertainties. For completeness, we also include in this comparison the widely-used DSSV14 polarised PDF set, in particular its Monte Carlo variant presented in [16]. We show the up and down valence quarks, gluon, total quark singlet, strangeness,



189 Page 6 of 21 Eur. Phys. J. C (2024) 84:189



**Fig. 1** Comparison of the polarised proton PDFs from the NNPDF-poll.1 [14], JAM17 [17], and DSSV14 [16] NLO determinations at Q=2 GeV. Error bands indicate the corresponding 68% CL PDF

uncertainties, evaluated over the Monte Carlo replicas provided by each group. We note that the polarised charm PDF has been set to zero in the DSSV14 Monte Carlo grid

and charm polarised PDFs. In DSSV14, the fit is performed in a ZM-VFN scheme but the resulting charm PDF is set to zero in the released LHAPDF grids.

Three observations are relevant in light of the subsequent discussion. First, polarised PDFs are suppressed at small x, in contrast with their unpolarised counterparts in the singlet sector, implying that in general spin asymmetries (defined as ratios of polarised over unpolarised observables) are strongly suppressed in this small-x region. Second, while there is a broad agreement between the three groups considered for  $\Delta u_V$ ,  $\Delta d_V$ , and  $\Delta \Sigma$ , there are larger differences for the  $\Delta g$ ,  $\Delta s^+$  and  $\Delta c^+$ . In particular, the polarised gluon PDF (which drives perturbative charm production) is poorly known at small x and displays large uncertainties which then feed into the polarised charm PDF. Third, the polarised gluon PDF peaks at higher values of x and with a larger magnitude in NNPDFpol1.1 as compared to JAM17. The same qualitative behaviour appears in the polarised charm PDF.

All of these remarks indicate that the bulk of the PDF dependence of polarised structure functions and asymmetries, both inclusive and charm-tagged, will be related to differences at the level of the gluon and charm polarised PDFs.

## 2.3.2 $Q^2$ dependence

Figures 2 and 3 display respectively the inclusive and charm polarised structure functions,  $g_1(x, Q^2)$  and  $g_1^c(x, Q^2)$ , for three fixed values of x ( $x = 10^{-3}, 10^{-2},$ and 0.1) as a function of  $Q^2$ . The central value of the NNPDFpol1.1 NLO polarised PDF set is used as input. From top to bottom, we

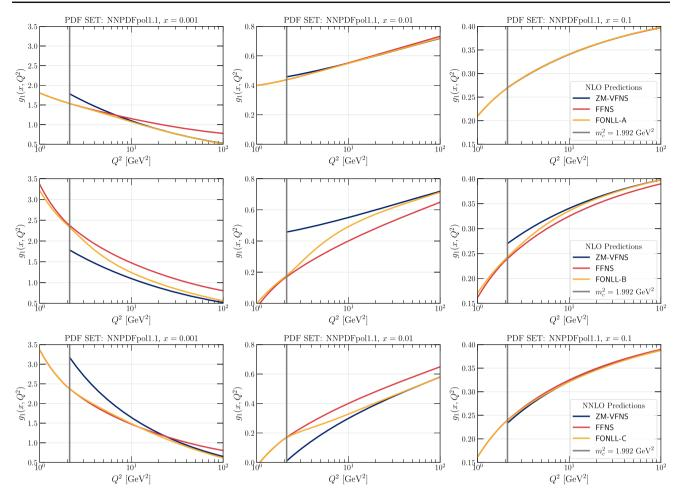
display results corresponding to the FONLL-A, -B, and -C. By construction, the first two are accurate to NLO ( $\mathcal{O}(\alpha_s)$ -accurate), while the last is accurate to NNLO ( $\mathcal{O}(\alpha_s^s)$ -accurate). In each plot, we also display results obtained in the ZM-VFN (only for  $Q^2 \geq m_c^2$ ) and massive 3FN schemes. The vertical grey line indicates the value of  $m_c^2$  at which the 3FN and 4FN schemes are matched.

From these comparisons, one verifies that the FONLL calculation interpolates between the massive calculation at low  $Q^2$  (close to the charm mass) and the massless calculation valid for large  $Q^2 \gg m_c^2$ . For both  $g_1$  and  $g_1^c$ , charm mass effects can be significant at a scale close to the value of the charm quark mass. For  $g_1$ , at  $x \sim 10^{-3}$  and  $Q^2 = m_c^2$ , the massless NLO (NNLO) calculation overestimates the matched FONLL calculation by up to 15% (25%). For  $g_1^c$ , mass effects cannot be neglected until relatively large  $Q^{2}$ , given that only for  $Q^2 \gtrsim 50 \text{ GeV}^2$  the FONLL calculation converges to the massless one. Interestingly, this holds true also for relatively large x values, such as x = 0.1, though in this region  $g_1^c$  is relatively small in absolute terms. From Fig. 3 one also notes that, depending on the value of x and on the perturbative order, the matched FONLL calculation deviates from the 3FN scheme calculation already for moderate values of  $Q^2$ , indicating how a purely massive calculation will in general be inadequate to describe data unless close to threshold. The behaviour of this near-threshold region exhibits in general a very mild dependence on the choice made for the damping of subleading terms, see Sect. 2.2.

Overall, we conclude that in the kinematic region defined by  $Q^2 \lesssim 30~{\rm GeV^2}$  charm quark mass effects cannot be



Eur. Phys. J. C (2024) 84:189 Page 7 of 21 189



**Fig. 2** The inclusive polarised structure function  $g_1(x, Q^2)$  at three fixed values of x ( $x = 10^{-3}, 10^{-2},$ and 0.1) as a function of  $Q^2$ . The central value of the NNPDFpol1.1 NLO polarised PDF set is used as input. From top to bottom, we display results corresponding to the

FONLL-A, -B, and -C calculations. In each plot, we also display results obtained in the ZM-VFN and massive 3FN schemes. The vertical grey line indicates the value of  $m_c^2$  at which the 3FN and 4FN schemes are matched

neglected in the computation of either the inclusive or charm structure functions. For larger  $Q^2 \gtrsim 30~{\rm GeV^2}$  values, instead, the massless and FONLL calculations coincide. This said, it is important to emphasise that a partial cancellations of charm mass effects may occur if the polarised structure functions are normalised to their unpolarised counterparts, as happens in the definition of the experimentally measured spin asymmetries. We will revisit this issue in Sect. 3, where we will compare heavy quark mass effects in inclusive and charm-tagged spin asymmetries to the projected precision of EIC and EicC pseudodata.

#### 2.3.3 Perturbative stability and PDF dependence

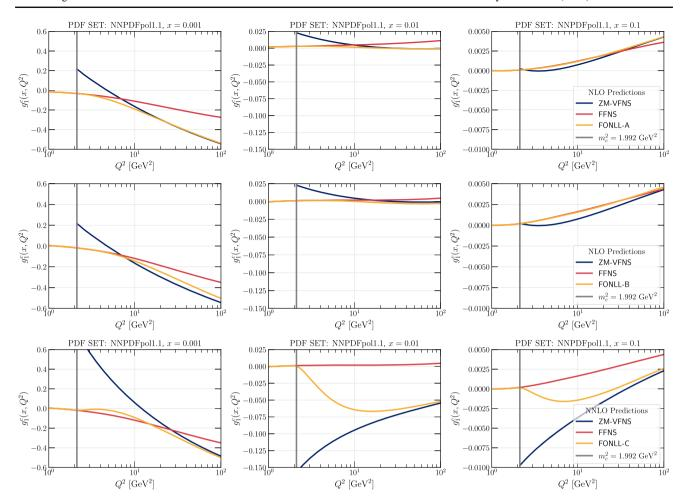
The FONLL structure functions displayed in Figs. 3 and 2 exhibit a clear dependence on the perturbative accuracy of the calculation. To showcase these differences in a more direct manner, Figs. 4 and 5 display a comparison between

the FONLL-A (NLO) and FONLL-C (NNLO) calculations for the inclusive  $g_1(x, Q^2)$  and charm-tagged  $g_1^c(x, Q^2)$  polarised structure functions, respectively, for three different values of  $Q^2$  near the matching scale. In both cases, the top and bottom panels show the predictions using, respectively, the NNPDFpol1.1 and JAM17 polarised PDF sets as input. Error bands correspond to 68% CL PDF uncertainties.

Figures 5 and 4 indicate that NNLO corrections to both  $g_1(x, Q^2)$  and  $g_1^c(x, Q^2)$  are moderate for  $x \gtrsim 0.1$  and sizeable for  $x \lesssim 0.05$ , irrespective of the PDF set used. Concerning the inclusive structure function  $g_1$ , the NNLO (FONLL-C) computation leads to a suppression of the structure function with respect to its NLO (FONLL-A) counterpart. Concerning the charm structure function  $g_1^c$ , the NNLO (FONLL-C) computation leads to a negative and large (in absolute value) structure function in the near-threshold region, whereas the NLO (FONLL-A) computation leaves it slightly positive in the same region. Interestingly, NNPDF-



189 Page 8 of 21 Eur. Phys. J. C (2024) 84:189



**Fig. 3** Same as Fig. 2 for the charm polarised structure function  $g_1^c$ 

pol1.1 PDF uncertainties are sufficiently large to encompass these large differences for  $x \leq 0.005$ .

The sensitivity of  $g_1(x, Q^2)$  and  $g_1^c(x, Q^2)$  on the input PDF set is generally mild: the aforementioned features qualitatively hold when either the NNPDFpol1.1 or JAM17 PDF sets are used as input. Small differences are observed, e.g. the shift between FONLL-A and FONLL-C predictions is larger in JAM17 than in NNPDFpol1.1. Given that for the sake of the comparison the PDFs have been kept fixed in both the FONLL-A and -C calculations, one expects that the observed differences may be reduced once the PDFs are refitted to NNLO accuracy and in the presence of the constraints provided by future electron-proton colliders.

# 3 Charm mass effects in polarised DIS at electron-ion colliders

In this section we quantify the impact of charm mass effects on polarised DIS measurements at future polarised electronion colliders, in particular at the EIC and the EicC. We discuss first the observables and pseudodata sets considered, then the computation of the corresponding theoretical predictions, and finally the comparison between the two. In particular, we assess the significance of charm mass corrections in comparison to the size of the projected experimental uncertainties and of the higher-order QCD corrections.

#### 3.1 Observables and pseudodata sets

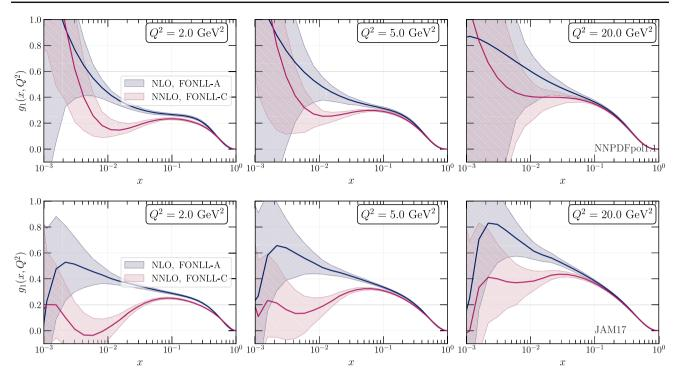
We consider pseudodata sets for the double-spin asymmetry  $A_{\parallel}$  forecast at the EIC, and for the polarised charm asymmetry  $A_{\parallel}^c$  forecast at the EIC and EicC. The double-spin asymmetry  $A_{\parallel}$  is defined as the ratio of the polarised to unpolarised differential cross sections,

$$A_{\parallel}(x, Q^2) = \frac{d^2 \Delta \sigma(x, Q^2)}{d^2 \sigma(x, Q^2)} = \frac{d^2 \sigma^{\to \Rightarrow} - d^2 \sigma^{\to \Leftarrow}}{d^2 \sigma^{\to \Rightarrow} + d^2 \sigma^{\to \Leftarrow}}, \quad (3.1)$$

where the numerator (denominator) is the difference between (sum of) differential cross sections for which the nucleon is polarised along  $(\Rightarrow)$  or opposite  $(\Leftarrow)$  the polarisation direction of the lepton beam  $(\rightarrow)$ . Neglecting target mass cor-

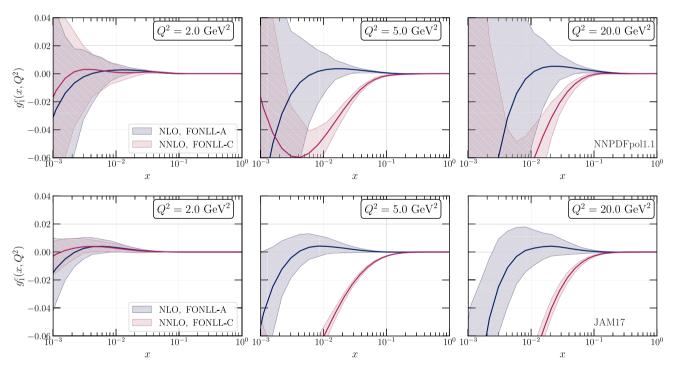


Eur. Phys. J. C (2024) 84:189 Page 9 of 21 189



**Fig. 4** Comparison between the FONLL-A and FONLL-C calculations of the inclusive polarised structure function  $g_1(x, Q^2)$ . We display results for NNPDFpol1.1 (top panels) and JAM17 (bottom panels) as a

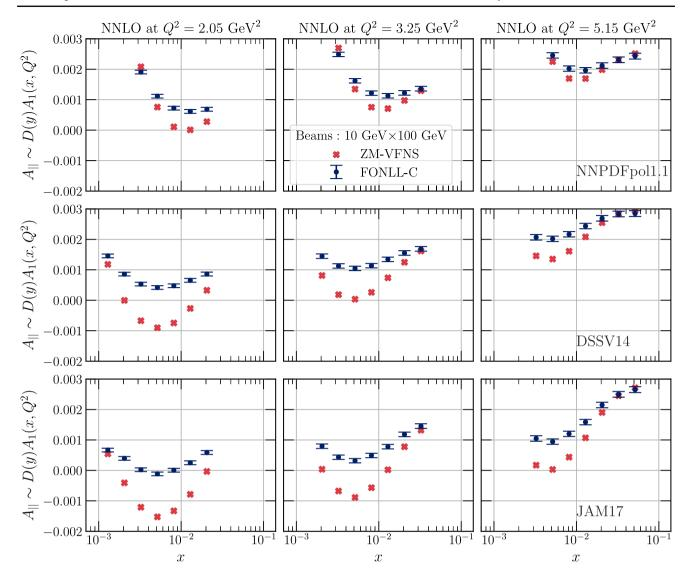
function of x for three different values of  $\mathbb{Q}^2$ . Error bands correspond to 68% CL PDF uncertainties



**Fig. 5** Same as Fig. 4 for the charm structure function  $g_1^c(x, Q^2)$ 



189 Page 10 of 21 Eur. Phys. J. C (2024) 84:189



**Fig. 6** The inclusive longitudinal double spin asymmetry  $A_{\parallel}$ , defined in Eq. (3.2), computed at NNLO accuracy with either the ZM-VFN or the FONLL-C schemes using the NNPDFpol1.1 [14], JAM17 [17], and DSSV14 [15,16] polarised PDF sets. Points correspond to a subset of

the pseudodata discussed in Sect. 3.1, specifically to the low- $Q^2$  bins of the EIC electron-proton beam energy configuration  $10 \otimes 100$  GeV. Error bars, indicated on top of the FONLL-C result, correspond to the projected experimental uncertainties

rections,  $\mathcal{O}(m_N^2/Q^2)$ , which are expected to be immaterial for EIC and EicC kinematics,<sup>2</sup> the asymmetry  $A_{\parallel}$  becomes proportional to the virtual photo-absorption asymmetry  $A_1$ ,

$$A_{||}(x, Q^2) = \mathcal{D}(y)A_1(x, Q^2),$$
 (3.2)

where  $\mathcal{D}(y) = [y(2-y)]/[y^2 + 2(1-y)]$  is the photon depolarisation factor, and y is the inelasticity. Within the same kinematic approximation, the photo-absorption asymmetry

<sup>&</sup>lt;sup>2</sup> See Appendix B for the discussion of TMCs.



 $A_1$  reads

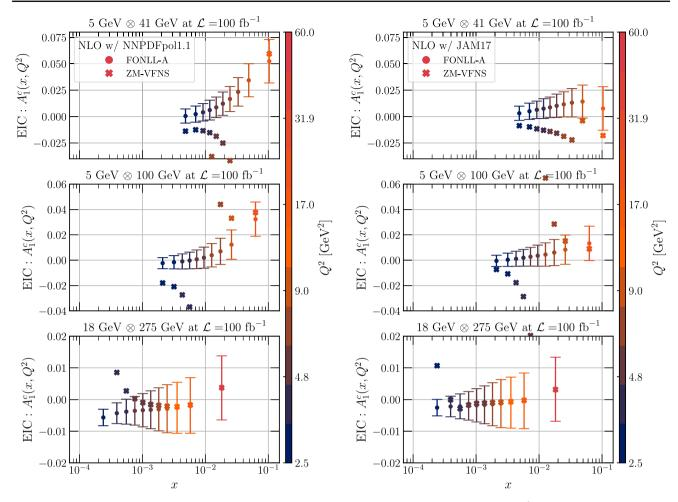
$$A_1(x, Q^2) = \frac{g_1(x, Q^2)}{F_1(x, Q^2)},$$
(3.3)

where  $F_1$  is the unpolarised structure function corresponding to  $g_1$ . Likewise, we define the charm photo-absorption asymmetry as

$$A_1^c(x, Q^2) = \frac{g_1^c(x, Q^2)}{F_1^c(x, Q^2)}. (3.4)$$

For the inclusive double-spin asymmetry  $A_{\parallel}$  at the EIC, we use the projections obtained in [41]. These were recently

Eur. Phys. J. C (2024) 84:189 Page 11 of 21 189



**Fig. 7** The charm longitudinal asymmetry  $A_1^c$ , defined in Eq. (3.4) computed at NLO accuracy with either the ZM-VFN or the FONLL-A schemes using the NNPDFpol1.1 [14] (left) and JAM17 [17] (right) polarised PDF sets. Points correspond to the pseudodata discussed in

Sect. 3.1, at different values of x and  $Q^2$ . Error bars, indicated on top of the FONLL-C result, correspond to the projected experimental uncertainties

produced in the context of the performance study of the ATHENA detector, now integrated into the ePIC detector which will be installed at interaction point IP6 of the EIC. These projections consider five different beam energy configurations for electron-proton scattering, each one assuming one year of running:  $5 \otimes 41 \text{ GeV}$ ,  $5 \otimes 100 \text{ GeV}$ ,  $10 \otimes 100 \text{ GeV}$ ,  $10 \otimes 275 \text{ GeV}$ , and  $18 \otimes 275 \text{ GeV}$ , where the first (second) number indicates the electron (proton) energy. These five scenarios correspond, respectively, to centre-of-mass energies of  $\sqrt{s} = 29, 45, 63, 105$  and 140 GeV, and to integrated luminosities of  $\mathcal{L} = 4.4, 61, 79, 100, \text{ and } 15.4 \text{ fb}^{-1}$ . In all cases, the kinematic coverage considered is  $Q^2 \ge 1 \text{ GeV}^2$ and 0.01 < y < 0.95. The systematic uncertainties include a point-by-point uncorrelated systematic uncertainty (1.5%), a normalisation uncertainty (5%), and a systematic uncertainty of  $10^{-4}$  due to the relative luminosity. Electron and proton beam polarisations between 70% and 80% are assumed.

For the charm photo-absorption asymmetry  $A_1^c$ , Eq. (3.4), at the EIC and at the EicC, we use projections from [42] and [43], respectively. In the case of the EIC, these projections correspond to three different beam energy configurations:  $5 \otimes 41 \text{ GeV}$ ,  $5 \otimes 100 \text{ GeV}$ , and  $18 \otimes 275 \text{ GeV}$ . The corresponding centre-of-mass energies are  $\sqrt{s} = 43$ , 67, and 211 GeV. An integrated luminosity of  $\mathcal{L} = 100 \text{ fb}^{-1}$  is assumed for all three configurations. Electron and proton beam polarisations are of 80% and 70%, respectively. In the case of the EicC, projections correspond to two different beam energy configurations:  $3.5 \otimes 20$  GeV, and  $5 \otimes 25$  GeV. The corresponding centre-of-mass energy is  $\sqrt{s} = 15 \text{ GeV}$  and 22 GeV, and the integrated luminosity is  $\mathcal{L} = 100 \text{ fb}^{-1}$ . For both the EIC and the EicC, the total experimental uncertainties provided in [42,43] include statistical, systematic, and luminosity uncertainties added in quadrature.

In all cases, we ignore the central values of the aforementioned pseudodata sets as provided in Refs. [41–43].



189 Page 12 of 21 Eur. Phys. J. C (2024) 84:189

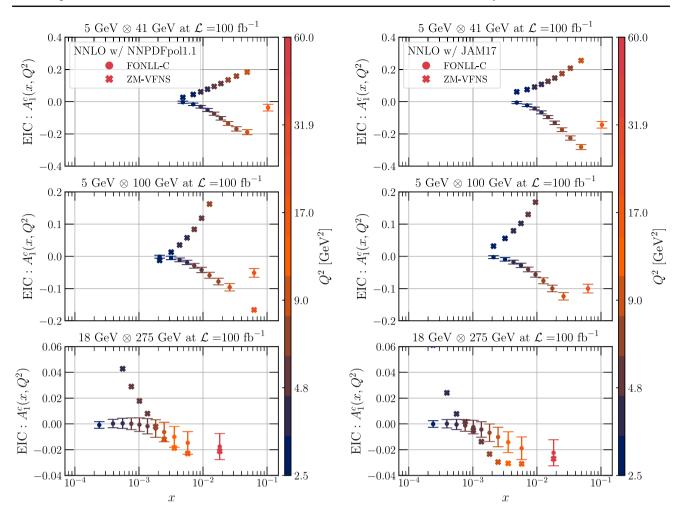
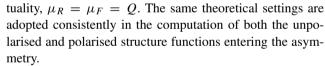


Fig. 8 Same as Fig. 7 at NNLO

We retain instead only their projections for the experimental uncertainties as a function of each bin in x and Q. The projected central values of the pseudodata are then replaced with our own theoretical predictions, obtained as described next.

### 3.2 Theoretical predictions

We compute theoretical predictions for the inclusive and charm spin asymmetries corresponding to the pseudodata sets discussed above by using alternately the ZM-VFN or the FONLL schemes, specifically FONLL-A at NLO and FONLL-C at NNLO, see Sect. 2 for details. We neglect a possible polarised intrinsic charm component in the proton, TMCs, electroweak corrections, and corrections due to hadronisation of charm quarks into D mesons. These corrections are expected to be of similar size in unpolarised and polarised scattering, therefore they will almost completely cancel in the relevant asymmetries. The renormalisation and factorisation scales,  $\mu_R$  and  $\mu_F$ , are set equal to the DIS vir-



We use the following sets of polarised PDFs: NNPDF-pol1.1 [14], DSSV14 [15,16], and JAM17 [17] for the computation of inclusive asymmetries; NNPDFpol1.1 and JAM17 for the computation of charm asymmetries. In the latter case, we do not use the DSSV14 PDF set because the polarised charm quark and anti-quark PDFs are identically set to zero in the released LHAPDF grid.<sup>3</sup> By varying the input PDF set one can verify that, whereas predictions change consistently with Fig. 1, our assessment of the impact of charm-quark mass corrections does not depend on the specific choice of polarised PDF set. In all cases, we take the NNLO unpolarised PDF set from the NNPDF4.0 determination [9] to evaluate the denominator of the spin asymmetries.



<sup>&</sup>lt;sup>3</sup> The DSSV14 fit itself adopts a ZM-VFN scheme with  $n_f^{(\text{max})} = 5$  neglecting charm and bottom mass effects.

Eur. Phys. J. C (2024) 84:189 Page 13 of 21 189

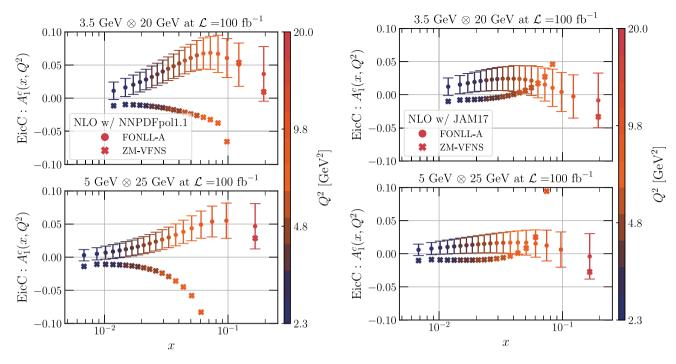


Fig. 9 Same as Fig. 7 for the EicC

We consider these settings suitable to quantify the role of charm quark mass effects in EIC spin asymmetries. They may not necessarily correspond to the optimal settings that one would adopt to include actual EIC measurements in a global fit of helicity-dependent PDFs.

#### 3.3 Comparisons with EIC and EicC projections

We now compare the accuracy of theoretical predictions obtained in the ZM-VFN and FONLL schemes against the expected precision of the pseudodata sets discussed above. In particular, we investigate whether differences in the former are larger than the latter. We discuss in turn the inclusive longitudinal double-spin asymmetry  $A_{||}$  and the charm photo-absorption asymmetry  $A_{||}^c$ .

### 3.3.1 Inclusive double-spin asymmetry

Figure 6 shows the inclusive longitudinal double spin asymmetry  $A_{||}$ , Eq. (3.2), computed at NNLO accuracy with either the ZM-VFN or the FONLL-C schemes. The three aforementioned PDF sets are used. Error bars, indicated on top of the FONLL-C result, correspond to the projected experimental uncertainties, see Sect. 3.1. We display only pseudodata points corresponding to the low- $Q^2$  bins of the EIC electron-proton dataset associated to the beam energy configuration  $10\otimes 100$  GeV. For these bins and this beam energy configuration, quark mass effects are the largest. We explicitly checked that, at higher values of  $Q^2$  or for different beam energy con-

figurations, the FONLL-C calculation smoothly reduces to the ZM-VFN.

From Fig. 6 one observes that predictions obtained with either the ZM-VFN or the FONLL-C schemes may differ significantly, especially in the bins with the lowest values of  $Q^2$ . Predictions obtained with the former typically undershoot the ones obtained with the latter. Whereas the magnitude of the predictions depend on the input polarised PDF set, especially in the small-x region beyond the coverage of available data, the impact of charm mass effects is much larger than the projected experimental uncertainties. As expected, as  $Q^2$ increases, the difference between predictions obtained with the ZM-VFN or the FONLL-C schemes becomes negligible. We therefore conclude that the inclusion of charm mass corrections in the computation of the inclusive double-spin asymmetry is essential to properly match the forecast EIC measurements within their precision and robustly interpret them in terms of the underlying spin decomposition of the proton [44].

#### 3.3.2 Charm photo-absorption longitudinal asymmetry

Figures 7 and 8 show the charm longitudinal asymmetry  $A_1^c$ , Eq. (3.4), computed at NLO and NNLO accuracy, respectively. Predictions are obtained either with the ZM-VFN or the appropriate FONLL schemes (FONLL-A at NLO and FONLL-C at NNLO). They correspond to the EIC pseudodata discussed in Sect. 3.1. The NNPDFpol1.1 and JAM17 PDF sets are used. Error bars, indicated on top of the FONLL-



189 Page 14 of 21 Eur. Phys. J. C (2024) 84:189

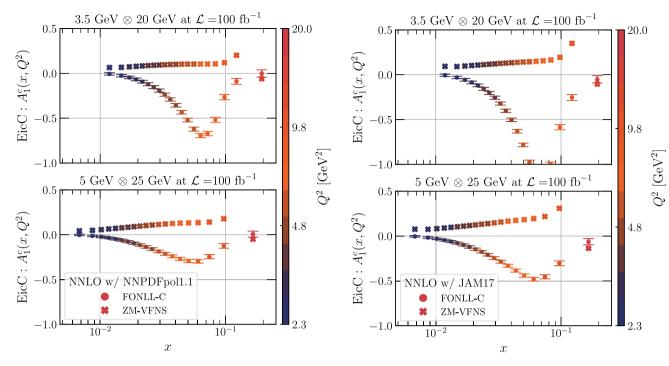
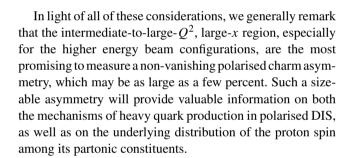


Fig. 10 Same as Fig. 9 at NNLO

C result, correspond to the projected experimental uncertainties. Figures 9 and 10 are as Figs. 7 and 8 for the EicC pseudodata. In all of these figures, each point corresponds to a different bin in x and  $Q^2$ ; due to the DIS kinematics, increasing values of x correlate with increasing values of  $Q^2$ .

As in the case of the inclusive double spin asymmetry, we remark that predictions obtained with either the ZM-VFN of the FONLL schemes, given a perturbative order, may differ significantly. Differences, as expected, are generally larger when  $Q^2$  is smaller. As in the case of the inclusive double-spin asymmetry, these are fairly independent from the input PDF set, and can be larger than the projected experimental uncertainty. We therefore conclude, also in this case, that the inclusion of charm mass corrections is essential to correctly interpret future collider data.

We finally note that, for both the EIC and EicC, there are marked differences in predictions obtained at NLO and NNLO. These can be traced back to the large perturbative corrections that affect the polarised charm structure function  $g_1^c$  at low  $Q^2$ , and, albeit to a lesser extent, also its unpolarised counterpart  $F_1^c$ . For instance, at  $x \sim 0.01$  and  $Q^2 \sim 5$  GeV<sup>2</sup>, one has (using NNPDFpol1.1 as input) that  $g_1^c \sim 0.004$  with FONLL-A but  $g_1^c \sim -0.05$  with FONLL-C (Fig. 5): not only a change of an order of magnitude in size but also a change of sign. These large perturbative corrections to charm production in polarised electron-proton collisions are also relevant for the inclusive structure function, which is reduced from  $g_1 \sim 0.47$  at NLO to  $\sim 0.23$  at NNLO (Fig. 4), again considering  $x \sim 0.01$  and  $Q^2 \sim 5$  GeV<sup>2</sup>.



#### 4 Summary

In this work we have presented a comprehensive framework enabling the calculation of polarised structure functions and asymmetries in deep-inelastic scattering up to  $\mathcal{O}\left(\alpha_s^2\right)$  and accounting for charm quark mass effects. This framework mirrors state-of-the-art theory calculations in polarised DIS and is implemented in the open-source EKO and YADISM software. We have shown that FONLL structure functions successfully match the massless and massive calculations, and that they display good perturbative convergence. By comparing our predictions with projected pseudodata corresponding to the upcoming US- and China-based electron-ion colliders, we have found that charm mass effects are significant and must be accounted for to achieve a robust description of both inclusive and charm-tagged polarised asymmetries at these future facilities.



Eur. Phys. J. C (2024) 84:189 Page 15 of 21 189

Our results constitute the first step towards a new global determination of polarised PDFs accurate to NNLO within the NNPDF framework. This will possibly include not only polarised DIS measurements, but also *W* gauge boson production and semi-inclusive DIS measurements, for which NNLO computations have been completed recently [45–47]. Aside from this goal, our results represent an important ingredient for the precision phenomenology program at the upcoming EIC, making it possible to robustly access precious information on the spin structure of the proton from the interpretation of its inclusive and charm-tagged polarised structure function measurements.

Acknowledgements We thank Daniel de Florian, Rodolfo Sassot, Marco Stratmann, and Werner Vogelsang for sending us the Monte Carlo variant of DSSV14. We thank Yuxiang Zhao for sharing the projections for EIC and EicC pseudo-data. We thank Barak Schmookler for useful discussions and for sharing with us the polarised structure function projections used in the ATHENA proposal. We also thank Valerio Bertone for discussions regarding the benchmark of the polarised coefficient functions. F.H. is supported by the Academy of Finland project 358090 and is funded as a part of the Center of Excellence in Quark Matter of the Academy of Finland, project 346326. E.R. N. is supported by the Italian Ministry of University and Research (MUR) through the "Rita Levi-Montalcini" Program. J. R. and G. M. are partially supported by NWO (Dutch Research Council). J. R. and T. R. are supported by an ASDI (Accelerating Scientific Discoveries) grant from the Netherlands eScience Center. R. S. is supported by the U.K. Science and Technology Facility Council (STFC) grant ST/T000600/1.

**Data Availability Statement** This manuscript has no associated data or the data will not be deposited. [Authors' comment: The calculations developed in this work are publicly available as part of the open-source EKO and YADISM pieces of software.]

Open Access This article is licensed under a Creative Commons Attribution 4.0 International License, which permits use, sharing, adaptation, distribution and reproduction in any medium or format, as long as you give appropriate credit to the original author(s) and the source, provide a link to the Creative Commons licence, and indicate if changes were made. The images or other third party material in this article are included in the article's Creative Commons licence, unless indicated otherwise in a credit line to the material. If material is not included in the article's Creative Commons licence and your intended use is not permitted by statutory regulation or exceeds the permitted use, you will need to obtain permission directly from the copyright holder. To view a copy of this licence, visit <a href="http://creativecommons.org/licenses/by/4.0/">http://creativecommons.org/licenses/by/4.0/</a>.

Funded by SCOAP<sup>3</sup>.

#### A Polarised DGLAP evolution

Helicity-dependent PDFs obey DGLAP evolution equations, which, in *x* space, read as

$$\frac{d}{d \ln Q^2} \Delta f_i(x, Q^2) = \sum_k \int_x^1 \frac{dz}{z} \Delta P_{ik} \left( \frac{x}{z}, \alpha_s(Q^2) \right) \times \Delta f_k(x, Q^2)$$
(A.1)

with  $\Delta P_{ik}(x, \alpha_s)$  being the polarised splitting functions and i, k partonic flavour indexes running over all active quark flavours and the gluon. DGLAP equations can, for convenience, be expressed in Mellin space

$$\frac{d}{d \ln Q^2} \Delta f_i(N, Q^2)$$

$$= -\sum_k \Delta \gamma_{ik}(N, \alpha_s(Q^2)) \Delta f_k(N, Q^2) , \qquad (A.2)$$

where convolutions are replaced by products. The quantities  $\Delta \gamma_{ik}$ , called polarised anomalous dimensions, are defined by

$$\Delta \gamma_{ik}(N, \alpha_s(Q^2)) = -\int_0^1 dx \, x^{N-1} \Delta P_{ik}(x, \alpha_s(Q^2)), \tag{A.3}$$

and likewise for the Mellin space PDFs  $\Delta q_k(N, Q^2)$ . Solving the coupled system of Eqs. (A.1) or (A.2) is most efficiently done by rotating to a convenient flavour basis. Specifically, one defines the polarised total quark singlet PDF as

$$\Delta\Sigma(x, Q^{2}) = \sum_{i=1}^{n_{f}} \Delta q_{i}^{+}(x, Q^{2}) = \sum_{i=1}^{n_{f}} \left( \Delta q_{i}(x, Q^{2}) + \Delta \bar{q}_{i}(x, Q^{2}) \right), \tag{A.4}$$

which evolves coupled with the polarised gluon  $\Delta g$ , while all other quark combinations evolve independently in terms of non-singlet evolution equations.

The polarised splitting functions  $\Delta P_{ik}$  can be evaluated in perturbative QCD,

$$\Delta P_{ik}(x, \alpha_s(Q^2)) = \sum_{n=0}^{m} \alpha_s^{n+1}(Q^2) \Delta P_{ik}^{(n)}(x).$$
 (A.5)

The complete set of  $\Delta P_{ik}$  has been computed at NLO in [48] and then at NNLO in [49–51]. At leading order, the polarised quark-to-quark splitting function is identical to its unpolarised counterpart,  $\Delta P_{qq}^{(0)} = P_{qq}^{(0)}$ . Symmetry considerations imply that polarised non-singlet splitting functions coincide with the spin-averaged ones to all orders after they are swapped as follows:

$$\Delta P_{\text{NS},\pm}^{(n)}(x) = P_{\text{NS},\mp}^{(n)}(x) \quad \forall n.$$
 (A.6)

Furthermore, helicity conservation implies that the first moment of the gluon-to-quark splitting function vanishes

$$\int_0^1 x \Delta P_{qg}(x, \alpha_s(Q^2)) dx = 0, \qquad (A.7)$$

to all orders in perturbation theory.

As in the case of unpolarised DGLAP evolution, one also has to account for the fact that the number of active quark



189 Page 16 of 21 Eur. Phys. J. C (2024) 84:189

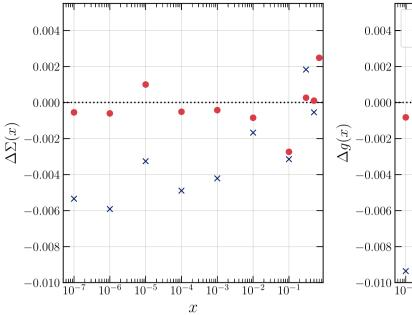


Fig. 11 The percentage difference with respect to the Les Houches polarised PDF evolution benchmark tables for the EKO and PEGASUS predictions, obtained by evolving polarised PDFs from  $Q^2=2~{\rm GeV}^2$  to  $Q^2=10^4~{\rm GeV}^2$ . Evolution is carried out at NLO (the highest accu-

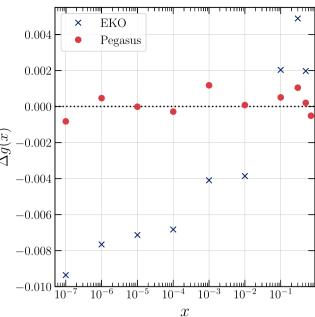
flavours  $n_f$  depends on the scale  $Q^2$ . In a VFN scheme, ignoring intrinsic heavy quark contributions, heavy flavour polarised PDFs are entirely generated at the scale  $\mu_h$  from matching conditions relating schemes with  $n_f$  and  $n_f+1$  active quarks. At the scale  $Q^2=\mu_h^2$ , these matching relations take the general form

$$\Delta f_i^{[n_f+1]}(x,\mu_h^2) = \int_x^1 \frac{dz}{z} \sum_{j=g,q,\bar{q}} \Delta f_j^{[n_f]} \left(\frac{x}{z},\mu_h^2\right) \Delta K_{ij} \times \left(z,\alpha_s^{[n_f+1]}(\mu_h^2),\frac{\mu_h^2}{m_h^2}\right), \tag{A.8}$$

where the sum over j includes only the  $n_f$  light quark flavours. The polarised operator matrix elements  $\Delta K_{ij}$  have been computed up to  $\mathcal{O}\left(\alpha_s^2\right)$  (NNLO) accuracy [34]. Equation (A.8) can be generalized to the case of intrinsic heavy quarks being present at scales  $Q^2 < \mu_h^2$ .

Helicity-dependent QCD calculations performed in dimensional regularisation have to address the issue of the definition of the  $\gamma_5$  Dirac matrix in  $d \neq 4$  space-time dimensions, which enters through the helicity projection operators. Usually, an ad-hoc renormalisation scheme, called Larin scheme, is defined for convenience and then quantities are mapped to the M-scheme by means of finite transformation. This technical point becomes relevant for higher-order QCD calculations involving polarised partons.

The calculation of polarised structure functions discussed in Sect. 2 requires polarised PDFs evolved up to NNLO.



racy at which the polarized LH tables are available) in a VFNS with  $n_f^{(\text{max})}=5$  active quark flavours. We show results for the evolution benchmarks corresponding to the polarised quark singlet  $\Delta\Sigma(x,Q^2)$  (left) and gluon  $\Delta g(x,Q^2)$  PDFs (right)

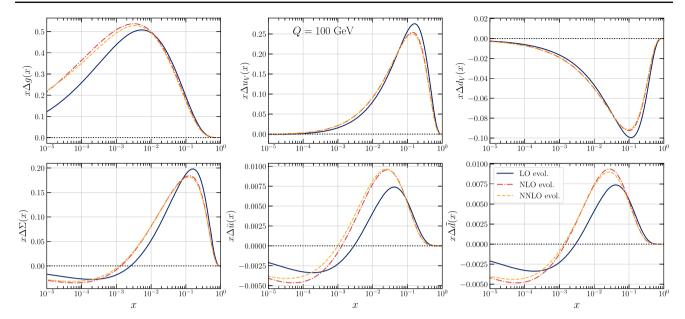
For this reason, polarised DGLAP evolution up to this accuracy has been implemented in EKO [21]. The necessary VFN scheme matching conditions, which were computed only very recently, are implemented in a public piece of software for the first time in this work.

We have benchmarked our implementation of polarised evolution in EKO with other public codes, in particular with PEGASUS [23] and APFEL [37], and with the Les Houches (LH) evolution benchmark tables [52], finding good agreement in all cases considered. Depending on the case, the benchmark is restricted to the NLO VFN scheme or to NNLO in the FFN scheme. In Fig. 11 we show the percentage difference between the results of polarised PDFs evolved from  $Q^2 = 2 \text{ GeV}^2$  to  $Q^2 = 10^4 \text{ GeV}^2$  with EKO, PEGASUS, or the LH tables. Polarised DGLAP evolution is carried out at NLO (the highest accuracy at which the LH tables are available) in a VFNS with  $n_f^{\text{(max)}} = 5$  active quark flavours. We show results corresponding to the polarised quark singlet  $\Delta\Sigma(x,Q^2)$  and gluon  $\Delta g(x,Q^2)$  PDFs. Excellent agreement between the EKO evolution, the reference LH tables, and PEGASUS is found, with differences at the  $\mathcal{O}(10^{-5})$  level. A similar agreement is achieved for other quark flavour combinations not shown here.

We finally assess the perturbative convergence of DGLAP evolution for a fixed boundary condition up to this accuracy. In Fig. 12 we display the results of evolving the LH polarised toy PDFs [52] between  $Q^2=2~{\rm GeV}^2$  and  $Q^2=10^4~{\rm GeV}^2$  with EKO in the VFNS scheme with up to  $n_f^{({\rm max})}=5$ . We



Eur. Phys. J. C (2024) 84:189 Page 17 of 21 189



**Fig. 12** Results of evolving the Les Houches benchmark polarised toy PDFs [52] between  $Q^2 = 2 \text{ GeV}^2$  and  $Q^2 = 10^4 \text{ GeV}^2$  with EKO in the VFNS scheme with up to  $n_f = 5$ . We compare the results of polarised

evolution at three different perturbative orders, LO, NLO, and NNLO, for the same fixed input PDF

compare polarised evolution at three different perturbative orders, LO, NLO, and NNLO, in all cases with the same input PDF. We note that the LH toy PDF set assumes  $\Delta \bar{u} = \Delta \bar{d}$ , while polarised evolution induces a breaking of this relation at NLO and beyond.

From this comparison, one observes how the perturbative series converges. Differences between NNLO and NLO are smaller than those between NLO and LO for all values of x and flavour combinations. NLO corrections are large, for instance up to a factor 2 for the small-x gluon and sea quarks and up to a 50% for the sea quarks in the intermediate x region. NNLO corrections are much smaller, at the few percent level at most. Although small, these corrections are of the same size or larger as the projected experimental uncertainties of the forthcoming EIC and EicC measurements. Therefore, NNLO corrections to polarised PDF evolution must be included in theoretical predictions entering the interpretation of the data at these future facilities.

#### B Target mass corrections in polarised DIS

In this Appendix, we discuss the implementation of target mass corrections (TMCs) to the computation of the polarised structure functions  $g_1$  in YADISM. We also study their numerical impact in comparison to charm quark corrections accounted for in the FONLL scheme.

The leading-twist definition of the polarised structure function  $g_1$ , Eq. (2.4), is valid in the Bjorken-scaling limit where  $Q^2 \to \infty$  and x is fixed. At low  $Q^2$  values, power-

suppressed (highest-twist) corrections to the spin-dependent structure functions can have large effects in some kinematic regions. A subset of the total higher-twist contribution can be evaluated in terms of closed-form expressions using the Operator Product Expansion (OPE). The complete TMC expressions for polarised structure functions arising from twist-2 and twist-3 operators have been derived in [53]. Equation (2.4) is then modified as

$$\tilde{g}_{1}(x, Q^{2}) = \frac{1}{(1+\gamma^{2})^{3/2}} \frac{x}{\xi} g_{1}(\xi, Q^{2}) + \frac{\gamma^{2}}{(1+\gamma^{2})^{2}} \int_{\xi}^{1} \frac{dv}{v} \left[ \frac{x+\xi}{\xi} + \frac{\gamma^{2}-2}{2\sqrt{1+\gamma^{2}}} \log\left(\frac{v}{\xi}\right) \right] g_{1}(v, Q^{2}), \quad (B.1)$$

in terms of the so-called Nachtmann variable,

$$\xi = \frac{2x}{1 + \sqrt{1 + \gamma^2}} \quad \text{with} \quad \gamma^2 = 4x^2 \frac{m_N^2}{Q^2}.$$
 (B.2)

It is clear from Eq. (B.1) that in the asymptotic limit,  $Q^2 \to \infty$ , one has that  $\xi = x$  and  $\gamma = 0$  so that the leading-twist expression is recovered.

The target mass corrected structure function in Eq. B.1 involves integrals,  $k_1 = \int dv/vg_1(v)$  and  $k_2 = \int dv/v \log(v/\xi)g_1(v)$ , which can be numerically difficult to evaluate. As done in the case of unpolarised TMCs [54], upper bounds for the size of these integrals can be computed. Given



189 Page 18 of 21 Eur. Phys. J. C (2024) 84:189

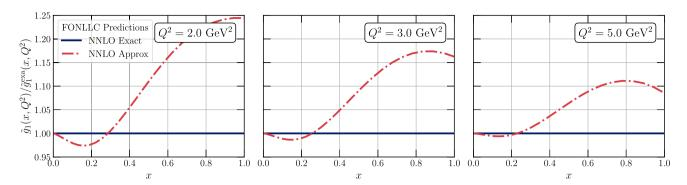


Fig. 13 Comparisons of the exact implementation of TMCs in  $g_1(x, Q^2)$ , Eq. (B.1) with the approximated implementation of Eq. (B.3) for different values of  $Q^2$ . The polarised structure functions are computed using FONLL-C using NNPDFpol1.1 as input PDF set

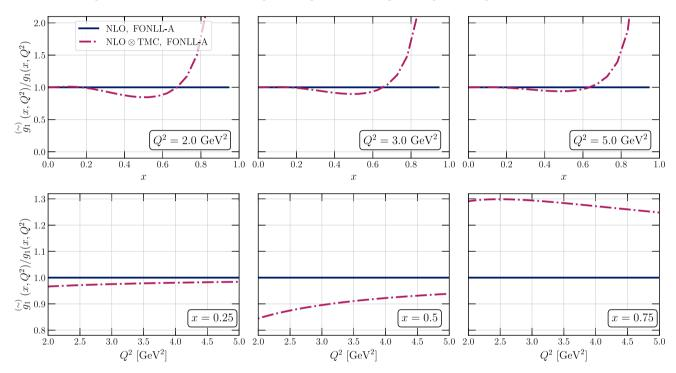


Fig. 14 The impact of TMCs on the  $g_1(x, Q^2)$  structure function evaluated with FONLL-A as a function of x for fixed  $Q^2$  (upper panels) and as a function of  $Q^2$  for fixed x (lower panels), normalised to the calculation without TMCs, using the NNPDFpol1.1 polarised PDF set as input

that the non-leading terms  $k_1$  and  $k_2$  constitute a small correction to the leading term and that  $g_1(v)$  decreases as a function of v, we can evaluate the terms at the lower integration limit. That is, the two integrals have as upper bounds  $k_1 < g_1 \int dv/v$  and  $k_2 < g_1 \int dv/v \log(v/\xi)$ . By analytically evaluating these two integrals, one arrives at the following approximation:

$$\begin{split} \tilde{g}_{1}^{\text{approx}} \left( x, \mathcal{Q}^{2} \right) \\ &= g_{1}(\xi, \mathcal{Q}^{2}) \left[ \frac{1}{\left( 1 + \gamma^{2} \right)^{3/2}} \frac{x}{\xi} + \frac{\gamma^{2}}{\left( 1 + \gamma^{2} \right)^{2}} \right. \\ &\times \left. \left( \frac{x + \xi}{\xi} (1 - \xi) + \frac{\gamma^{2} - 2}{4\sqrt{1 + \gamma^{2}}} \log^{2} \left( \frac{1}{\xi} \right) \right) \right], \quad (B.3) \end{split}$$

with the key benefit that the dependence on the leading-twist structure function is now factorised.

Figure 13 compares the TMC-corrected structure function  $\widetilde{g}_1(x,Q^2)$  using the FONLL-C scheme evaluated with the exact, Eq. (B.1), and with the approximated, Eq. (B.3), implementations. These comparisons show that the difference between the exact and approximated expressions is larger at small  $Q^2$ , reaching up to 25% for  $Q^2=2~{\rm GeV}^2$ , but it decreases as  $Q^2$  increases. Therefore, the target-mass corrected expression given by Eq. B.3 is a good approximation at high momentum scale.

The impact of TMCs on the  $g_1(x, Q^2)$  polarised structure function is displayed in Fig. 14 (with FONLL-A) and in Fig. 15 (with FONLL-C), where the target-mass corrected



Eur. Phys. J. C (2024) 84:189 Page 19 of 21 189

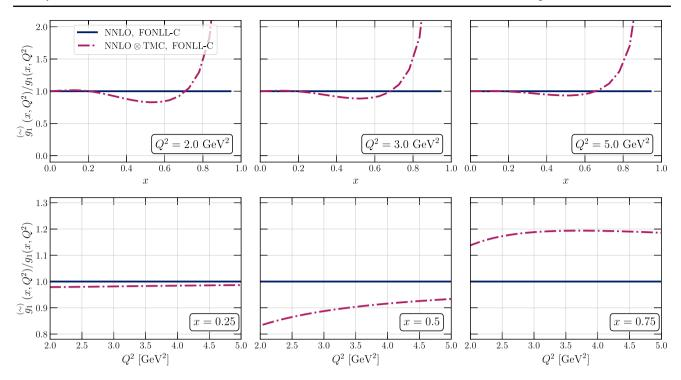


Fig. 15 Same as Fig. 14 in the case where structure functions are evaluated with FONLL-C

structure function is normalised to its leading-twist counterpart. The NNPDFpol1.1 polarised PDF set is used as input. As can be seen, the ratio is close to unity at small x and large  $Q^2$ , while it quickly increases at large x and large  $Q^2$ . For instance, at x=0.5, the impact of TMCs on the structure function  $g_1$  can grow from about 5% at  $Q^2=5$  GeV<sup>2</sup> to about 15% at  $Q^2=2$  GeV<sup>2</sup>. As expected, these effects decrease as x decreases (2-3% at x=0.25) but they increase dramatically as x increases (30% at x=0.75). In general, TMCs depend only moderately on the perturbative order.

The results of Figs. 14 and 15 highlight how TMCs are in general also required to achieve an accurate description of polarised DIS structure functions, especially for measurements sensitive to the large-x, small- $Q^2$  kinematic region. This region is not primarily probed by the EIC and the EicC. Furthermore, owing to the fact that TMCs for the unpolarised structure function  $F_1$  and the polarised  $g_1$  structure function have similar structure, TMCs mostly cancel in the asymmetry  $A_1$  [55]. For these reasons, TMCs are not included in the results presented in Sects. 2 and 3.

### References

- H1, ZEUS Collaboration, H. Abramowicz et al., Combination of measurements of inclusive deep inelastic e<sup>±</sup> p scattering cross sections and QCD analysis of HERA data. Eur. Phys. J. C 75(12), 580 (2015). arXiv:1506.06042
- 2. H1, ZEUS Collaboration, H. Abramowicz et al., Combination and QCD analysis of charm and beauty production cross-section mea-

- surements in deep inelastic *ep* scattering at HERA. Eur. Phys. J. C **78**(6), 473 (2018). arXiv:1804.01019
- J. Gao, L. Harland-Lang, J. Rojo, The Structure of the Proton in the LHC Precision Era. Phys. Rept. 742, 1–121 (2018). arXiv:1709.04922
- K. Kovařík, P.M. Nadolsky, D.E. Soper, Hadronic structure in high-energy collisions. Rev. Mod. Phys. 92(4), 045003 (2020). arXiv:1905.06957
- J.J. Ethier, E.R. Nocera, Parton Distributions in Nucleons and Nuclei. Ann. Rev. Nucl. Part. Sci. 70, 43–76 (2020). arXiv:2001.07722
- S. Alekhin, J. Blümlein, S. Moch, R. Placakyte, Parton distribution functions, α<sub>s</sub>, and heavy-quark masses for LHC Run II. Phys. Rev. D 96(1), 014011 (2017). arXiv:1701.05838
- T.-J. Hou et al., New CTEQ global analysis of quantum chromodynamics with high-precision data from the LHC. Phys. Rev. D 103(1), 014013 (2021). arXiv:1912.10053
- S. Bailey, T. Cridge, L.A. Harland-Lang, A.D. Martin, R.S. Thorne, Parton distributions from LHC, HERA, Tevatron and fixed target data: MSHT20 PDFs. Eur. Phys. J. C 81(4), 341 (2021). arXiv:2012.04684
- NNPDF Collaboration, R. D. Ball et al., The path to proton structure at 1% accuracy. Eur. Phys. J. C 82(5), 428 (2022). arXiv:2109.02653
- S. Alekhin, J. Blümlein, K. Daum, K. Lipka, S. Moch, Precise charm-quark mass from deep-inelastic scattering. Phys. Lett. B 720, 172–176 (2013). arXiv:1212.2355
- R.S. Thorne, R.G. Roberts, A Practical procedure for evolving heavy flavor structure functions. Phys. Lett. B 421, 303–311 (1998). arXiv:hep-ph/9711223
- S. Forte, E. Laenen, P. Nason, J. Rojo, Heavy quarks in deep-inelastic scattering. Nucl. Phys. B 834, 116–162 (2010). arXiv:1001.2312
- J. Gao, M. Guzzi, P.M. Nadolsky, Charm quark mass dependence in a global QCD analysis. Eur. Phys. J. C 73(8), 2541 (2013). arXiv:1304.3494



189 Page 20 of 21 Eur. Phys. J. C (2024) 84:189

- N.N.P.D.F. Collaboration, E.R. Nocera, R.D. Ball, S. Forte, G. Ridolfi, J. Rojo, A first unbiased global determination of polarized PDFs and their uncertainties. Nucl. Phys. B 887, 276–308 (2014). arXiv:1406.5539
- D. de Florian, R. Sassot, M. Stratmann, W. Vogelsang, Evidence for polarization of gluons in the proton. Phys. Rev. Lett. 113(1), 012001 (2014). arXiv:1404.4293
- D. De Florian, G.A. Lucero, R. Sassot, M. Stratmann, W. Vogelsang, Monte Carlo sampling variant of the DSSV14 set of helicity parton densities. Phys. Rev. D 100(11), 114027 (2019). arXiv:1902.10548
- J.J. Ethier, N. Sato, W. Melnitchouk, First simultaneous extraction of spin-dependent parton distributions and fragmentation functions from a global QCD analysis. Phys. Rev. Lett. 119(13), 132001 (2017). arXiv:1705.05889
- R. Abdul Khalek et al., Science Requirements and Detector Concepts for the Electron-Ion Collider: EIC Yellow Report. Nucl. Phys. A 1026, 122447 (2022). arXiv:2103.05419
- D.P. Anderle et al., Electron-ion collider in China. Front. Phys. (Beijing) 16(6), 64701 (2021). arXiv:2102.09222
- R.D. Ball, V. Bertone, M. Bonvini, S. Forte, P. Groth Merrild, J. Rojo, L. Rottoli, Intrinsic charm in a matched general-mass scheme. Phys. Lett. B 754, 49–58 (2016). arXiv:1510.00009
- A. Candido, F. Hekhorn, G. Magni, EKO: evolution kernel operators. Eur. Phys. J. C 82(10), 976 (2022). arXiv:2202.02338
- A. Candido, F. Hekhorn, G. Magni, T. Rabemananjara, R. Stegeman, YADISM: yet another deep-inelastic scattering module. arXiv:2401.15187
- A. Vogt, Efficient evolution of unpolarized and polarized parton distributions with QCD-PEGASUS. Comput. Phys. Commun. 170, 65–92 (2005). arXiv:hep-ph/0408244
- 24. E.B. Zijlstra, W.L. van Neerven, Order- $\alpha_s^2$  corrections to the polarized structure function  $g_1(x, Q^2)$ . Nucl. Phys. B **417**, 61–100 (1994). [Erratum: Nucl.Phys.B **426**, 245 (1994), Erratum: Nucl.Phys.B **773**, 105–106 (2007), Erratum: Nucl. Phys. B **501**, 599–599 (1997)]
- J. Blümlein, P. Marquard, C. Schneider, K. Schönwald, The massless three-loop Wilson coefficients for the deep-inelastic structure functions F<sub>2</sub>, F<sub>L</sub>, xF<sub>3</sub> and g<sub>1</sub>. JHEP 11, 156 (2022). arXiv:2208.14325
- D. de Florian, R. Sassot, O (alpha-s) spin dependent weak structure functions. Phys. Rev. D 51, 6052–6058 (1995). arXiv:hep-ph/9412255
- M. Anselmino, P. Gambino, J. Kalinowski, New proton polarized structure functions in charged current processes at HERA. Phys. Rev. D 55, 5841–5844 (1997). arXiv:hep-ph/9607427
- I. Borsa, D. de Florian, I. Pedron, The full set of polarized deep inelastic scattering structure functions at NNLO accuracy. Eur. Phys. J. C 82(12), 1167 (2022). arXiv:2210.12014
- F. Hekhorn, M. Stratmann, Next-to-Leading Order QCD Corrections to Inclusive Heavy-Flavor Production in Polarized Deep-Inelastic Scattering. Phys. Rev. D 98(1), 014018 (2018). arXiv:1805.09026
- 30. A. Behring, J. Blümlein, A. De Freitas, A. von Manteuffel, C. Schneider, The 3-Loop Non-Singlet Heavy Flavor Contributions to the Structure Function  $g_1(x, Q^2)$  at Large Momentum Transfer. Nucl. Phys. B **897**, 612–644 (2015). arXiv:1504.08217
- J. Ablinger, A. Behring, J. Blümlein, A. De Freitas, A. von Manteuffel, C. Schneider, K. Schönwald, The three-loop single mass polarized pure singlet operator matrix element. Nucl. Phys. B 953, 114945 (2020). arXiv:1912.02536
- 32. A. Behring, J. Blümlein, A. De Freitas, A. von Manteuffel, K. Schönwald, C. Schneider, The polarized transition matrix element  $A_{gq}(N)$  of the variable flavor number scheme at  $O(\alpha_s^3)$ . Nucl. Phys. B **964**, 115331 (2021). arXiv:2101.05733

- J. Blümlein, A. De Freitas, M. Saragnese, C. Schneider, K. Schönwald, Logarithmic contributions to the polarized O(αs3) asymptotic massive Wilson coefficients and operator matrix elements in deeply inelastic scattering. Phys. Rev. D 104(3), 034030 (2021). arXiv:2105.09572
- 34. I. Bierenbaum, J. Blümlein, A. De Freitas, A. Goedicke, S. Klein, K. Schönwald,  $O(\alpha_s^2)$  polarized heavy flavor corrections to deep-inelastic scattering at  $Q^2 \gg m^2$ . Nucl. Phys. B **988**, 116114 (2023). arXiv:2211.15337
- 35. J. Ablinger, A. Behring, J. Blümlein, A. De Freitas, A. von Manteuffel, C. Schneider, K. Schönwald, The first-order factorizable contributions to the three-loop massive operator matrix elements  $A_{Og}^{(3)}$  and  $\Delta A_{Og}^{(3)}$  arXiv:2311.00644
- NÑPDF Collaboration, R. D. Ball, A. Candido, J. Cruz-Martinez, S. Forte, T. Giani, F. Hekhorn, K. Kudashkin, G. Magni, J. Rojo, Evidence for intrinsic charm quarks in the proton, Nature 608(7923), 483–487 (2022). arXiv:2208.08372
- APFEL Collaboration, V. Bertone, S. Carrazza, J. Rojo, APFEL:
   A PDF Evolution Library with QED corrections. Comput. Phys. Commun. 185, 1647–1668 (2014). arXiv:1310.1394
- V. Bertone, APFEL++: A new PDF evolution library in C++. PoS DIS2017, 201 (2018). arXiv:1708.00911
- M. Cacciari, M. Greco, P. Nason, The p<sub>T</sub> spectrum in heavy-flavour hadroproduction. JHEP 05, 007 (1998). arXiv:hep-ph/9803400
- K.G. Chetyrkin, B.A. Kniehl, M. Steinhauser, Strong coupling constant with flavor thresholds at four loops in the MS scheme. Phys. Rev. Lett. 79, 2184–2187 (1997). arXiv:hep-ph/9706430
- ATHENA Collaboration, J. Adam et al., ATHENA detector proposal—a totally hermetic electron nucleus apparatus proposed for IP6 at the Electron-Ion Collider. JINST 17(10), P10019 (2022). arXiv:2210.09048
- D.P. Anderle, X. Dong, F. Hekhorn, M. Kelsey, S. Radhakrishnan, E. Sichtermann, L. Xia, H. Xing, F. Yuan, Y. Zhao, Probing gluon helicity with heavy flavor at the Electron-Ion Collider. Phys. Rev. D 104(11), 114039 (2021). arXiv:2110.04489
- D. P. Anderle, A. Guo, F. Hekhorn, Y. Liang, Y. Ma, L. Xia, H. Xing, Y. Zhao, Probing gluon distributions with D<sup>0</sup> production at the EicC. arXiv:2307.16135
- NNPDF Collaboration, R. D. Ball, S. Forte, A. Guffanti, E. R. Nocera, G. Ridolfi, J. Rojo, Polarized Parton Distributions at an Electron-Ion Collider. Phys. Lett. B 728, 524–531 (2014). arXiv:1310.0461
- R. Boughezal, H.T. Li, F. Petriello, W-boson production in polarized proton-proton collisions at RHIC through next-to-next-to-leading order in perturbative QCD. Phys. Lett. B 817, 136333 (2021). arXiv:2101.02214
- M. Abele, D. de Florian, W. Vogelsang, Approximate NNLO QCD corrections to semi-inclusive DIS. Phys. Rev. D 104(9), 094046 (2021). arXiv:2109.00847
- S. Goyal, S.-O. Moch, V. Pathak, N. Rana, V. Ravindran, NNLO QCD corrections to semi-inclusive DIS. arXiv:2312.17711
- M. Gluck, E. Reya, M. Stratmann, W. Vogelsang, Next-to-leading order radiative parton model analysis of polarized deep inelastic lepton - nucleon scattering. Phys. Rev. D 53, 4775–4786 (1996). arXiv:hep-ph/9508347
- S. Moch, J.A.M. Vermaseren, A. Vogt, The Three-Loop Splitting Functions in QCD: The Helicity-Dependent Case. Nucl. Phys. B 889, 351–400 (2014). arXiv:1409.5131
- S. Moch, J.A.M. Vermaseren, A. Vogt, On γ5 in higher-order QCD calculations and the NNLO evolution of the polarized valence distribution. Phys. Lett. B 748, 432–438 (2015). arXiv:1506.04517
- J. Blümlein, P. Marquard, C. Schneider, K. Schönwald, The threeloop polarized singlet anomalous dimensions from off-shell operator matrix elements. JHEP 01, 193 (2022). arXiv:2111.12401



Eur. Phys. J. C (2024) 84:189 Page 21 of 21 189

 M. Dittmar et al., Working Group I: Parton distributions: Summary report for the HERA LHC Workshop Proceedings. arXiv:hep-ph/0511119

- J. Blumlein, A. Tkabladze, Target mass corrections for polarized structure functions and new sum rules. Nucl. Phys. B 553, 427–464 (1999). arXiv:hep-ph/9812478
- I. Schienbein et al., A Review of Target Mass Corrections. J. Phys. G 35, 053101 (2008). arXiv:0709.1775
- A. Accardi, W. Melnitchouk, Target mass corrections for spindependent structure functions in collinear factorization. Phys. Lett. B 670, 114–118 (2008). arXiv:0808.2397

