# www.cambridge.org/epa

# **Research Article**

Cite this article: Amore M, Belvederi Murri M, Calcagno P, Rocca P, Rossi A, Aguglia E, Bellomo A, Blasi G, Carpiniello B, Cuomo A, dell'Osso L, di Giannantonio M, Giordano GM, Marchesi C, Monteleone P, Montemagni C, Oldani L, Pompili M, Roncone R, Rossi R, Siracusano A, Vita A, Zeppegno P, Corso A, Arzani C, Galderisi S, Maj M, Italian Network for Research on Psychoses (2020). The association between insight and depressive symptoms in schizophrenia: Undirected and Bayesian network analyses. *European Psychiatry*, 63(1), e46, 1–9 https://doi.org/10.1192/j.eurpsy.2020.45

Received: 18 October 2019 Revised: 23 March 2020 Accepted: 27 April 2020

#### Key words:

Demoralization; depression; insight; sadness; schizophrenia; self-esteem

# **Author for correspondence:**

Martino Belvederi Murri, E-mail: martino.belvederi@gmail.com; martino.belvederimurri@unife.it

Mario Amore and Martino B. Murri contributed equally to this work.

Please see the Appendix for a full list of the Italian Network for Research on Psychoses collaborators.

© The Author(s) 2020. Published by Cambridge University Press on behalf of European Psychiatric Association. This is an Open Access article, distributed under the terms of the Creative Commons Attribution licence (http://creativecommons.org/licenses/by/4.0/), which permits unrestricted re-use, distribution, and reproduction in any medium, provided the original work is properly cited.

# The association between insight and depressive symptoms in schizophrenia: Undirected and Bayesian network analyses

Mario Amore<sup>1</sup>, Martino Belvederi Murri<sup>1,21</sup>, Pietro Calcagno<sup>1</sup>, Paola Rocca<sup>2</sup>, Alessandro Rossi<sup>3</sup>, Eugenio Aguglia<sup>4</sup>, Antonello Bellomo<sup>5</sup>, Giuseppe Blasi<sup>6</sup>, Bernardo Carpiniello<sup>7</sup>, Alessandro Cuomo<sup>8</sup>, Liliana dell'Osso<sup>9</sup>, Massimo di Giannantonio<sup>10</sup>, Giulia Maria Giordano<sup>11</sup>, Carlo Marchesi<sup>12</sup>, Palmiero Monteleone<sup>13</sup>, Cristiana Montemagni<sup>2</sup>, Lucio Oldani<sup>14</sup>, Maurizio Pompilli<sup>15</sup>, Rita Roncone<sup>16</sup>, Rodolfo Rossi<sup>3</sup>, Alberto Siracusano<sup>17</sup>, Antonio Vita<sup>18,19</sup>, Patrizia Zeppegno<sup>20</sup>, Alessandro Corso<sup>1</sup>, Costanza Arzani<sup>1</sup>, Silvana Galderisi<sup>11</sup>, Mario Maj<sup>11</sup> and Italian Network for Research on Psychoses

<sup>1</sup>Section of Psychiatry, Department of Neurosciences, Rehabilitation, Ophthalmology, Genetics sand Maternal and Child Health, University of Genoa, Genoa, Italy; <sup>2</sup>Department of Neuroscience, Section of Psychiatry, University of Turin, Turin, Italy; <sup>3</sup>Section of Psychiatry, Department of Biotechnological and Applied Clinical Sciences, University of L'Aquila, L'Aquila, Italy; <sup>4</sup>Department of Clinical and Molecular Biomedicine, Psychiatry Unit, University of Catania, Catania, Italy; <sup>5</sup>Psychiatry Unit, Department of Medical Sciences, University of Foggia, Foggia, Italy; <sup>6</sup>Department of Neurological and Psychiatric Sciences, University of Bari, Bari, Italy; <sup>7</sup>Section of Psychiatry, Department of Public Health, Clinical and Molecular Medicine, University of Cagliari, Cagliari, Italy; \*Department of Molecular Medicine, University of Siena, Siena, Italy: 9Section of Psychiatry, Department of Clinical and Experimental Medicine, University of Pisa, Pisa, Italy: <sup>10</sup>Department of Neuroscience and Imaging, G. D'Annunzio University, Chieti, Italy; <sup>11</sup>Department of Psychiatry, University of Campania "Luigi Vanvitelli", Naples, Italy; 12Department of Neuroscience, Psychiatry Unit, University of Parma, Parma, Italy; 13 Department of Medicine, Surgery and Dentistry "Scuola Medica Salernitana" Section of Neuroscience, University of Salerno, Salerno, Italy; 14 Department of Psychiatry, University of Milan, Milan, Italy; <sup>15</sup>Department of Neurosciences, Mental Health and Sensory Organs, S. Andrea Hospital, Sapienza University of Rome, Rome, Italy; 16Unit of Psychiatry, Department of Life, Health and Environmental Sciences, University of L'Aquila, L'Aquila, Italy; <sup>17</sup>Department of Systems Medicine, Psychiatry and Clinical Psychology Unit, Tor Vergata University of Rome, Rome, Italy; 18 Psychiatric Unit, School of Medicine, University of Brescia, Brescia, Italy; 19 Department of Mental Health, Spedali Civili Hospital, Brescia, Italy; <sup>20</sup>Department of Translational Medicine, Psychiatric Unit, University of Eastern Piedmont, Novara, Italy and <sup>21</sup>Department of Biomedical and Specialty Surgical Sciences, Institute of Psychiatry, University of Ferrara, Ferrara, Italy

# **Abstract**

**Background.** Greater levels of insight may be linked with depressive symptoms among patients with schizophrenia, however, it would be useful to characterize this association at symptom-level, in order to inform research on interventions.

Methods. Data on depressive symptoms (Calgary Depression Scale for Schizophrenia) and insight (G12 item from the Positive and Negative Syndrome Scale) were obtained from 921 community-dwelling, clinically-stable individuals with a DSM-IV diagnosis of schizophrenia, recruited in a nationwide multicenter study. Network analysis was used to explore the most relevant connections between insight and depressive symptoms, including potential confounders in the model (neurocognitive and social-cognitive functioning, positive, negative and disorganization symptoms, extrapyramidal symptoms, hostility, internalized stigma, and perceived discrimination). Bayesian network analysis was used to estimate a directed acyclic graph (DAG) while investigating the most likely direction of the putative causal association between insight and depression.

**Results.** After adjusting for confounders, better levels of insight were associated with greater self-depreciation, pathological guilt, morning depression and suicidal ideation. No difference in global network structure was detected for socioeconomic status, service engagement or illness severity. The DAG confirmed the presence of an association between greater insight and self-depreciation, suggesting the more probable causal direction was from insight to depressive symptoms.

**Conclusions.** In schizophrenia, better levels of insight may cause self-depreciation and, possibly, other depressive symptoms. Person-centered and narrative psychotherapeutic approaches may be particularly fit to improve patient insight without dampening self-esteem.



2 Mario Amore *et al*.

# Highlights

- Better insight seems associated with depressive symptoms in schizophrenia.
- Network analyses were used to explore this association in a large sample.
- Insight was associated with self-depreciation, guilt, and suicidal ideation.
- Although cross-sectional, data suggest causal direction from insight to depression.

### Introduction

Better levels of insight are associated with the presence of depressive symptoms among patients with schizophrenia, but it would be useful to understand the relationship at symptom level.

Lack of awareness into the illness is a common feature of schizophrenia that hampers adherence to treatment and complicates the clinical course [1, 2]. Conversely, having good levels of insight may also bring about negative consequences, namely depressive symptoms [3] or even suicidal ideation [4, 5]. This phenomenon has been termed the "insight paradox" and possibly results from the painful realization of the implications and consequences of suffering from a chronic and stigmatized illness. The association between good insight and depression was examined by different individual studies assessing patients at different stages of the disorder [3, 4, 6-10]. Pooled results suggest that this phenomenon is complex and highly variable, both in terms of strength of the association and underlying psychopathological mechanisms [11]. Moreover, this relationship may depend on a number of clinical, contextual, and cultural factors, such as socioeconomic status, engagement with mental health services, stigmatization, and severity of the illness [1, 6, 12, 13]. Moreover, several potential confounders can be identified, for example, negative and positive symptoms [14], hostility [15], cognitive abilities [16, 17], levels of social cognition [18], and extrapyramidal side effects [19].

Besides clinical and sociodemographic variability, previous inconsistent findings could be also related to methodological factors. Several studies examining the relationship between insight and depression examined relatively small sample sizes, and only few measured multiple confounders at once, thus possibly preventing the detection of significant associations. To this end, the network approach to psychopathology may offer a suitable approach to examine the associations linking insight to specific depressive symptoms [20].

Given these premises, the aim of this study was to examine the relationship between insight and depressive symptoms in a large representative sample of patients with schizophrenia, using the network approach to psychopathology. We hypothesized that insight would be associated with self-depreciation and suicidal ideation and that the most likely causal direction would be from insight to depressive symptoms.

# **Methods**

# Study population

This is a reanalysis of data collected in the study by the Italian Network for Research on Psychoses: a detailed description of the study procedures is provided elsewhere [21]. Briefly, a large representative sample of clinically stable, community-dwelling patients aged 18–66 with a diagnosis of schizophrenia were recruited from various outpatient units of 26 Italian university psychiatric clinics and mental health departments. Clinical stability was defined as the absence of variation of antipsychotic drug treatment and of

hospitalizations during the 3 months before recruitment [21]. Exclusion criteria were: presence of neurological disorders; history of alcohol dependence or substance abuse in the past 6 months; moderate or severe mental retardation; and inability to provide informed consent. The study was approved by the local ethics committees and was conducted in accordance with the Helsinki Declaration as revised in 1989.

### **Assessments**

The study involved the collection of detailed sociodemographic and clinical information. Briefly, the severity of depressive symptoms was assessed with the Calgary Depression Scale for Schizophrenia (CDSS) [22]. The scale comprises nine items, namely depression, hopelessness, self-depreciation, guilty ideas of reference, pathological guilt, morning depression, early wakening, suicide, and observed depression. Insight was assessed using the G12 item of the Positive and Negative Syndrome Scale (PANSS) [23]. The item rates the severity of "lack of judgment and insight," with higher scores indicating lower levels of insight. Hostility was rated with the item P7, where higher scores indicate greater hostility. PANSS factor scores for the dimensions "disorganization" and "positive symptoms" were calculated according to the 5-factor solution by Wallwork et al. [24]. The severity of negative symptoms was assessed using the Brief Negative Symptom Scale (BNSS) and calculating scores for the "poor emotional expression" and "avolition" factors [25]. Extrapyramidal symptoms were assessed with the St. Hans Rating Scale (SHRS) total score, converted in z-scores; higher scores indicate more severe extrapyramidal symptoms [26]. Neurocognitive functions were assessed using the measurement and treatment research to improve cognition in schizophrenia (MATRICS) consensus cognitive battery (MCCB) [27]. The composite score was calculated excluding the Mayer-Salovey-Caruso Emotional Intelligence Test (MSCEIT) score and adjusting for age and gender. Social cognition was assessed with the "managing emotion" section of the MSCEIT, the Facial Emotion Identification Test (FEIT) [28] and the Awareness of Social Inference Test (TASIT) [29]. Data was reduced to two factors with principal component analysis, with greater scores indicating better social cognition abilities. Internalized stigma was assessed with the Internalized Stigma of Mental Illness (ISMI) total score: higher scores indicate greater levels of internalized stigma [30]. The Perceived Devaluation and Discrimination Scale (PDD) [31] was used to assess perceived discrimination, again, higher scores indicate greater perceived discrimination. The Service Engagement Scale measured the levels of engagement with mental health services; higher scores indicating worse levels of engagement with services [32]. Socioeconomic status was estimated with the Hollingshead Index (HI) [33].

# Data analyses

Depression is usually assessed by means of rating scale sum scores, typically, the Calgary Depression Scale for Schizophrenia

[19]. Despite its utility, this approach prevents from detecting potential associations between contextual or clinical features and specific depressive symptoms, which could represent elective targets for psychological [34–36] or pharmacological [37] interventions against depression in schizophrenia. Whereas, network analyses provide information on the relationship between individual symptoms of mental disorders by modeling their mutual relationship [20]. Network analyses allow to depict the interactions between individual symptoms representing them as "nodes" that are interconnected by "edges," the latter representing the strength of symptoms' mutual interactions [38].

In the first analysis, we examined the network of depressive symptoms comprising items from the CDSS and insight, rated by the PANSS item G12. The network was estimated using the *ggraph* 1.6.5 package, with EBICglasso regularization [39]. The procedure relies on the selection of the most meaningful partial correlations between individual symptoms, represented as edges of varying thickness. The network is visualized using the Fruchterman-Reingold algorithm, which positions nodes with more relevant connections more centrally in the network. We report on the network centrality measure of node strength, that is the sum of the weights of all direct connections between a specific symptom and the others in the network. Also, we highlight the shortest paths linking the node of insight to those of depressive symptoms. Network accuracy was estimated with: (a) estimation of the bootstrapped confidence intervals of edge-weights from a nonparametric bootstrap procedure (n = 1,000); (b) estimation of the stability of node centrality (strength index) from a case-drop bootstrap procedure (n = 1,000). Here, an increasing proportion of cases is subtracted from the dataset, while re-estimating the network structure and centrality indices multiple times. Node strength stability is represented graphically and indexed by the Correlation Stability Coefficient (CS-C), that is the maximum proportion of cases that can be dropped from the sample with minimal impact on centrality indices. These procedures are implemented in the bootnet 1.3 package [39].

Second, we examined the effect of previously identified moderators (i.e., effect modifiers) on the network of insight and depressive symptoms [6]. The sample was subdivided based on a median split of each moderating variable (HI scores for socioeconomic status, SES scores for engagement with mental health services, and PANSS total scores for illness severity) and the structures of the resulting networks were compared. The package NetworkComparisonTest 2.2.1 provides information on the differences in global network structure, global network strength and strength of individual edges, based on a permutation test (n = 1,000) [40].

Third, we examined whether the relationship between insight and depressive symptoms would change after including confounders and putative mediators in the model. To this end, we re-estimated the network structure after adding the following factors: PANSS factors for disorganized and positive symptoms, PANSS item p7 for hostility, BNSS factors for negative symptoms, neurocognitive and social cognition factors, ISMI total score for internalized stigma, PDD score for perceived discrimination, and SHRS score for the severity of extrapyramidal symptoms.

Fourth, we sought to determine the putative direction of the causal relationship between insight and depression by reanalyzing data of depressive symptoms and insight with a directed acyclic graph (DAG). This is a recently developed addition to network analyses based on a Bayesian approach. Unlike undirected networks, Bayesian DAGs have been developed to detect and represent the most likely direction of the *causal* relationships between symptoms based on the conditional dependence between each couple of

variables, given the other variables in the network [41, 42]. For this purpose, the package bnlearn 4.5 was used [43], following the procedures described in a recent paper [42]. Briefly, the procedure "learns" the structure of the network using a hill-climbing algorithm that computes the structure of the directed network multiple times (n = 1,000 iterations) while computing a goodness-of-fit index (i.e., Bayesian Information Criteria, BIC) for each edge. By relying on a validated threshold-based method to optimize sensitivity and specificity [44], a final, averaged network is selected. The network retains only those edges and causal directions that appear in a substantial proportion of the iterations, defined by the threshold. For ease of interpretation, only those edges displaying the same direction in 70% or more of the iterations were plotted as directed (i.e., with arrows), while the remainder were plotted as undirected. Moreover, the averaged network was plotted in two ways: (a) weighting the thickness of each edge by its fitted regression parameter, in order to display the magnitude and direction of the connections between nodes and (b) weighting the thickness of each edge by its arc strength, thus indicating the relative importance of each edge in the network. Arc strength indicate the magnitude of the corresponding BIC value for each edge; hence, a large negative value for one edge suggests that removing it would significantly worsen the network fitness.

All analyses were carried out in R version 3.6.1 The R code and correlation matrices are available in the supplement for ease of reproducibility.

# **Results**

# Network of insight and depressive symptoms

Table 1 reports the characteristics and rating scale scores of the 921 participants in the study. Three participants had missing data for insight or depression scales. The network of depressive symptoms and insight contained 35 edges (Figure 1, weighted adjacency matrix in Table S1). Depressive symptoms were highly interconnected, and lack of insight was connected negatively with (in decreasing order of edge weight) self-depreciation, guilty ideas of reference, pathological guilt, and positively with early wakening. This indicates that greater levels of insight were associated with more severe depressive symptoms, with the exception of early wakening. Lack of insight was the least central node in the network, while depressed mood and hopelessness were the most central (centrality plot is reported in Figure S1). The shortest paths between insight and depressive symptoms are reported in Table S2. The link between insight and self-depreciation was the shortest path to hopelessness, suicide and observed depression. The network appeared quite stable across bootstrap accuracy analyses, both in terms of edge weights and node strength (Figures S2 and S3). The case-drop procedure indicated that 80% of the sample could be dropped without significantly affecting node strength.

# Role of moderators

Socioeconomic status, service engagement and illness severity were weakly correlated with nodes in the network (Table S3). We compared the networks of insight and depressive symptoms between subgroups of participants subdivided by different levels of the three putative moderators. There were no significant differences in network characteristics between participants with low versus high socioeconomic status (406 versus 384 subjects, respectively; network invariance test M = 0.17, p = 0.25; global strength invariance

4 Mario Amore *et al*.

**Table 1.** Sample characteristics (n = 921).

Sociodemographic and clinical features	
Gender (% males)	69.6
Age (years, mean $\pm$ SD)	$\textbf{40.2} \pm \textbf{10.7}$
Married (% yes)	7.8
Working (%yes)	29.2
Education (years, mean $\pm$ SD)	$\textbf{11.6} \pm \textbf{3.4}$
Hollingshead index (mean $\pm$ SD)	$\textbf{25.6} \pm \textbf{14.8}$
Age at first psychotic episode (years, mean $\pm\text{SD}$ )	$\textbf{24.0} \pm \textbf{7.2}$
Antipsychotic treatment (%yes)	
First generation	14.2
Second generation	48.5
Both	14.1
None	3.2
Suicide attempts (% yes)	17.1
Rating scales scores (mean $\pm$ SD)	
CDSS total score	$4.0 \pm 4.0$
PANSS total score	$\textbf{75.5} \pm \textbf{23.0}$
PANSS positive factor	$\textbf{9.8} \pm \textbf{4.7}$
PANSS disorganization factor	$\textbf{8.56} \pm \textbf{3.80}$
PANSS item G12	$\textbf{3.18} \pm \textbf{1.62}$
PANSS item P7	$\textbf{1.71} \pm \textbf{1.11}$
BNSS poor emotional expressivity	$12.8\pm8.0$
BNSS avolition	$\textbf{20.7} \pm \textbf{9.6}$
Neurocognitive component	26.7 ± 11.9
Social cognition factor 1	$-1.31 \pm 1.09$
Social cognition factor 2	$-1.55 \pm 1.26$
SES	12.9 ± 7.7
ISMI	2.1 ± 0.5
PDD	$2.57 \pm 0.50$
St. Hans rating scale (z-scores, median, range)	-0.39 (-0.44-5.47)

Abbreviations: BNSS, Brief Negative Symptom Scale; CDSS, Calgary Depression Scale for Schizophrenia; ISMI, Internalized Stigma of Mental Illness; PDD, Perceived Devaluation and Discrimination Scale; PANSS, Positive and Negative Syndrome Scale; SD, standard deviation.

test S = 0.02, p = 0.93, Figures S4–S6) or subjects with low versus high engagement with mental health services was (453 vs. 465 subjects, respectively, network invariance test M = 0.14, p = 0.42; global strength invariance test: low SES: 3.18, high SES: 3.64, S = 0.47, p =0.06, Figures S7-S9). There were no significant differences in edges linking insight with depressive symptoms (all p > 0.05). Lastly, there were no significant global network differences comparing the networks of individuals with low versus high illness severity (451 vs. 458, respectively, network invariance test M = 0.18, p = 0.07; global strength invariance test S = 0.30, p = 0.20, Figures S10–S12). However, among individuals with low severity, insight was negatively connected with hopelessness (higher insight/greater hopelessness, edge weight = -0.027) and pathological guilt (edge weight = -0.10), while among individuals with higher severity insight did not display connections with these nodes (p = 0.04 and p = 0.007, respectively).

## Extended network

After entering confounding factors in the network (Figure 2) insight displayed negative edges with self-depreciation, morning depression and pathological guilt, similar to the previous network, and, in addition, with suicide (greater the levels of insight/more severe depressive symptoms). Lack of insight was also connected by positive edges with hostility, disorganization and positive symptoms (PANSS factors) and negative symptoms (BNSS factors), while it displayed negligible or no connections with internalized stigma (ISMI), perceived discrimination (PDD), social cognition and neurocognition. Hostility was also positively connected with some depressive symptoms (guilty ideas of reference, early wakening, suicide). Results of centrality analyses and network accuracy bootstrap analyses are reported in the supplement (Figures S13–S15).

# Directed acyclic graph

The procedure by [44] identified 0.466 as the optimal significance threshold. Thus, edges appearing in 46.6% or more, of the bootstrapped networks were retained in the averaged DAG of insight and depressive symptoms; this corresponded to 21 edges (Figure 3). In the DAGs (Figure 3) only those edges with an unequivocal direction (70% or more iterations displaying the same direction) were plotted as directed. The percentage of bootstrap iterations reporting the same direction for each edge is reported in Table S4.

Higher levels of insight predicted higher levels of self-depreciation (negative coefficient: -0.21) and lower levels of guilty ideas of reference (positive coefficient: 0.06). The most likely direction of their causal relationship was from insight to depressive symptoms (self-depreciation: 96%; guilty ideas of reference: 89%). The rest of connections between depressive symptoms were all positive, those with greater magnitude being from pathological guilt to early awakening, from morning depression to suicide, from insight to self-depreciation and from pathological guilt to self-depreciation (Figure 3 and Table S4). The most important edges in terms of arc strengths (fitness of the network model to data), were from hopelessness to observed depression, from pathological guilt to depression, from pathological guilt to guilty ideas of reference and from depression to morning depression (Figure S16 and Table S4).

# **Discussion**

The study examined the relationship between insight and depressive symptoms in schizophrenia, a clinical phenomenon that has been termed "insight paradox." Having good insight is generally regarded as a favorable clinical feature: nonetheless, patients with greater awareness into their illness may present with depressive symptoms—a seemingly contradictory finding [8]. By relying on the network approach to psychopathology and examining a large, representative clinical sample of clinically stable patients, we highlighted the associations between insight and specific depressive symptoms, while accounting for the role of moderators and confounding factors.

The main finding is that good levels of insight were associated with greater self-depreciation, as well as pathological guilt, morning depression and suicide. The finding is in line with results from the meta-analysis on this topic [11] and our previous study [6], although we did not replicate the effects of illness severity, socioeconomic status and service engagement [6]. These results, however, extend previous findings by identifying which depressive symptoms could derive from the acquisition of insight and detecting the most probable direction of their causal relationship.

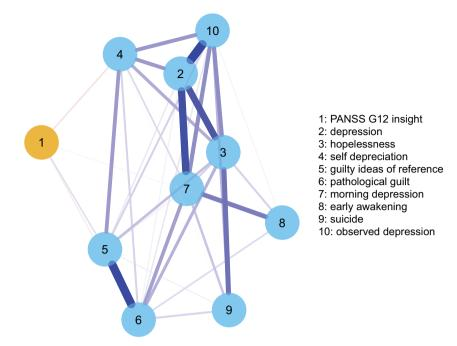


Figure 1.

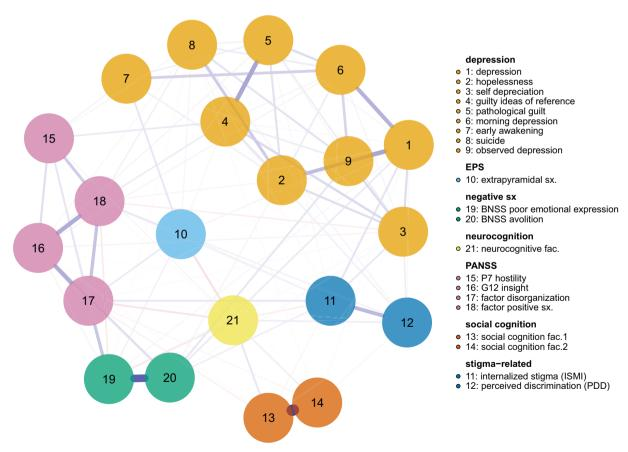
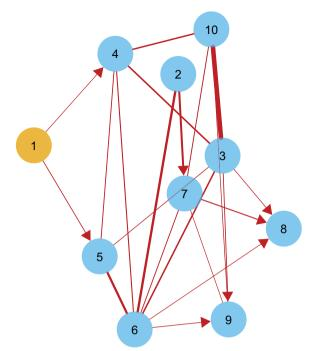


Figure 2.

Results from the DAG of insight and depression are not directly comparable with those from the undirected networks: among other differences, DAGs cannot include feedback or feedforward loops, and they are estimated differently [44]. Nonetheless, both analyses identified a connection between increased insight and self-depreciation, with the most likely direction going from insight to



- 1: PANSS G12 insight
- 2: depression
- 3: hopelessness
- 4: self depreciation
- 5: guilty ideas of reference
- 6: pathological guilt
- 7: morning depression
- 8: early awakening
- 9: suicide
- 10: observed depression

Figure 3.

self-depreciation, rather than vice versa. These results are in keeping with findings from prospective studies: improvements of insight predicted the future development of depressive symptoms in the majority of works examining this issue [7, 45-49], while only one detected a reciprocal putative causal direction [50]. These findings have been interpreted according to a "defensive" role of low insight, which would protect the individual against self-devaluation and low mood [11, 51, 52]. Importantly, the inclusion of other symptom dimensions as confounders in our model did not affect the strength and direction of such associations but, on the contrary led to detect an additional connection with suicidal ideation. Thus, in order to detect reliable associations between insight and depression, other symptom dimensions and clinical features should be taken in account [14, 16, 53, 54].

The association of better insight with self-depreciation may reflect the dire psychological consequences of the subjective illness experience: several studies have shown that greater awareness of one's own mental illness can dampen self-esteem [8, 55–57] by evoking a wide array of negative feelings: shame, loss, subjective doubt, perceived burdensomeness, and guilt [58-62]. The degree of identification with one's illness (i.e., patient role) becomes particularly problematic in the presence of stigma, either endorsed by patients [63, 64] or by their relatives [65]. These dynamics may pave the way to demoralization [66, 67], hopelessness and suicidal ideation [4, 68, 69], unless individuals are helped to come to terms with, and make sense of their illness. To this end, a person-centered approach, focused on the development of metacognitive abilities and relying on a narrative approach has yielded promising results for the improvement of insight without lowering self-esteem [36, 70].

Finally, greater levels of insight were associated (in the adjusted network, but not in the DAG) with higher morning depression, a common sign of sleep disruption and/or neuroendocrine circadian abnormalities across various psychiatric disorders [71]. In this light,

it should be recognized that not only psychosocial, but also biological mechanisms may underlie the relationship between insight and specific depressive symptoms, as well as between other clinical dimensions. Future studies are still needed to elucidate the differential mechanisms of symptom–symptom interaction.

This study is strengthened by a large, representative sample of individuals suffering from schizophrenia and the use of state-of-the art analytic techniques that are fit to describe complex dynamic systems, such as psychopathology [72]. However, our findings need to be weighed in the light of the study limitations. First, the PANSS item used to rate insight is less detailed than multidimensional tools [2]. Using the PANSS item instead of other instruments prevents from making inferences on which sub-dimensions of insight are linked with depressive symptoms (i.e., awareness of the illness, of social consequences or perceived treatment need). Moreover, the PANSS item rates "lack of judgment" besides insight [23]: this relative lack of specificity may have led to underestimate, or confound the magnitude of the association with depressive symptoms. Future studies should encompass multidimensional assessment tools in order to provide more specific information that may guide psychoeducational or psychotherapeutic interventions. Second, even if the DAG provides an indication on the most likely causal direction of the symptom interactions, it is based on cross-sectional data, calling for caution when interpreting this finding. Whereas, future longitudinal network analyses may be particularly suited to re-examine this issue, possibly modeling the short-term interactions between insight and depressive symptoms [73]. Third, although we assessed a wide range of clinical dimensions, we did not assess specific psychological features that are likely to play a role in the association between insight and depression, such as shame, self-esteem, or illness-related appraisals. Their inclusion in the model may further contribute to map the dynamics at play. Fourth, comparing the network for different levels of illness severity might have introduced Berkson's bias [74]: thus,

additional edges, in particular of negative sign, must be interpreted with caution. Future studies on this issue should also take advantage of a recently-introduced approach, namely moderated network models [75].

In conclusion, greater levels of insight can lead to the development of self-reproach, guilt or even suicidal ideation among patients with schizophrenia. Clinicians should be aware of the delicacy of discussing issues related to diagnostic and prognostic issues with patients, while actively investigating self-esteem, stigmatization and suicidal ideation among individuals with preserved insight [4].

**Financial Support.** This work was supported by the Italian Ministry of Education, the Italian Society of Psychopathology, the Italian Society of Biological Psychiatry, Roche, Lilly, AstraZeneca, Lundbeck, and Bristol-Myers Squibb. The funding sources had no involvement in study design, in the collection, analysis and interpretation of data, in the writing of the report and in the decision to submit the article for publication.

**Conflict of Interest.** The authors declare no conflict of interest.

**Authorship Contributionss.** M.A. and M.B.M. contributed to the study design and drafting of the article. MBM conducted the statistical analyses. M.A., P.R., A.R., E.A., A.B., G.B., B.C., A.C., L.dO., M.dG., G.M.G., C.M., P.M., C.M., L.O., M.P., Ri.R., Ro.R, A.S., A.V., P.Z., S.G., M.M. designed the Italian Network for Research on Psychoses study (NIRP) and contributed to the article preparation. P.C., C.A. and A.C. contributed to the article preparation and clinical assessments. Researchers from the Italian Network for Research on Psychoses have contributed to recruitment and clinical assessments. All authors have approved the final article.

**Supplementary Materials.** To view supplementary material for this article, please visit http://dx.doi.org/10.1192/j.eurpsy.2020.45.

**Data Availability Statement.** The code is available in the supplementary online materials. Data that support the findings of this study are not available.

# **References**

- Belvederi Murri M, Amore M. The multiple dimensions of insight in schizophrenia-spectrum disorders. Schizophr Bull. 2019;45(2):277–83. doi: 10.1093/schbul/sby092.
- [2] Lincoln TM, Lullmann E, Rief W. Correlates and long-term consequences of poor insight in patients with schizophrenia. A systematic review. Schizophr Bull. 2007;33(6):1324–42.
- [3] Lysaker PH, Vohs J, Hasson-Ohayon I, Kukla M, Wierwille J, Dimaggio G. Depression and insight in schizophrenia: comparisons of levels of deficits in social cognition and metacognition and internalized stigma across three profiles. Schizophr Res. 2013a;148(1–3):18–23.
- [4] Lopez-Morinigo JD, Ramos-Rios R, David AS, Dutta R. Insight in schizophrenia and risk of suicide: a systematic update. Compr Psychiatry. 2012; 53(4):313–22.
- [5] McGinty J, Sayeed Haque M, Upthegrove R. Depression during first episode psychosis and subsequent suicide risk: a systematic review and meta-analysis of longitudinal studies. Schizophr Res. 2018;195:58–66. doi: 10.1016/j.schres.2017.09.040.
- [6] Belvederi Murri M, Amore M, Calcagno P, Respino M, Marozzi V, Masotti M, et al. The "insight paradox" in schizophrenia: magnitude, moderators and mediators of the association between insight and depression. Schizophr Bull. 2016;42:1225–33. doi: 10.1093/schbul/sbw040.
- [7] Drake RJ, Pickles A, Bentall RP, Kinderman P, Haddock G, Tarrier N, et al. The evolution of insight, paranoia and depression during early schizophrenia. Psychol Med. 2004;34(2):285–92.
- [8] Lysaker PH, Roe D, Yanos PT. Toward understanding the insight paradox: internalized stigma moderates the association between insight and social functioning, hope, and self-esteem among people with schizophrenia spectrum disorders. Schizophr Bull. 2007;33:192–9.

[9] Roux P, Misdrahi D, Capdevielle D, Aouizerate B, Berna F, Brunel L, et al. Mediation analyses of insight, quality of life, depression, and suicidality: results from the FACE-SZ cohort. J Clin Psychiatry. 2018; doi: 10.4088/ ICP 17m11638

- [10] Upthegrove R, Birchwood M, Ross K, Brunett K, McCollum R, Jones L. The evolution of depression and suicidality in first episode psychosis. Acta Psychiatr Scand. 2010;122:211–8. doi: 10.1111/j.1600-0447.2009.01506.x.
- [11] Belvederi Murri M, Respino M, Innamorati M, Cervetti A, Calcagno P, Pompili M, et al. Is good insight associated with depression among patients with schizophrenia? Systematic review and meta-analysis. Schizophr Res. 2015;162:234–47. doi: 10.1016/j.schres.2015.01.003.
- [12] Gilleen J, Greenwood K, David AS. Domains of awareness in schizophrenia. Schizophr Bull. 2011;37:61–72. doi: 10.1093/schbul/sbq100.
- [13] Lysaker PH, Pattison ML, Leonhardt BL, Phelps S, Vohs JL. Insight in schizophrenia spectrum disorders: relationship with behavior, mood and perceived quality of life, underlying causes and emerging treatments. World Psychiatry. 2018;17:12–23. doi: 10.1002/wps.20508.
- [14] Mintz AR, Dobson KS, Romney DM. Insight in schizophrenia: a metaanalysis. Schizophr Res. 2003;61:75–88. doi: 10.1016/S0920-9964(02)00316-X.
- [15] Schandrin A, Norton J, Raffard S, Aouizerate B, Berna F, Brunel L, et al. A multi-dimensional approach to the relationship between insight and aggressiveness in schizophrenia: findings from the FACE-SZ cohort. Schizophr Res. 2019; doi: 10.1016/j.schres.2018.07.029.
- [16] Mutsatsa SH, Joyce EM, Hutton SB, Barnes TR. Relationship between insight, cognitive function, social function and symptomatology in schizophrenia: the West London first episode study. Eur Arch Psychiatry Clin Neurosci. 2006;256(6):356–63.
- [17] Startup M. Insight and cognitive deficits in schizophrenia: evidence for a curvilinear relationship. Psychol Med. 1996;26:1277–81.
- [18] Vohs JL, George S, Leonhardt BL, Lysaker PH. An integrative model of the impairments in insight in schizophrenia: emerging research on causal factors and treatments. Expert Rev Neurother. 2016;16:1193–204. doi: 10.1080/14737175.2016.1199275.
- [19] Lako IM, Bruggeman R, Knegtering H, Wiersma D, Schoevers RA, Slooff CJ, et al. A systematic review of instruments to measure depressive symptoms in patients with schizophrenia. J Affect. 2012;140:38–47.
- [20] Borsboom D. A network theory of mental disorders. World Psychiatry. 2017;16:5–13. doi: 10.1002/wps.20375.
- [21] Galderisi S, Rossi A, Rocca P, Bertolino A, Mucci A, Bucci P, et al. The influence of illness-related variables, personal resources and contextrelated factors on real-life functioning of people with schizophrenia. World Psychiatry. 2014;13:275–87. doi: 10.1002/wps.20167.
- [22] Addington D, Addington J, Schissel B. A depression rating scale for schizophrenics. Schizophr Res. 1990;3:247–51. doi: 10.1016/0920-9964 (90)90005-R.
- [23] Kay SR, Fiszbein A, Opler LA. The Positive and Negative Syndrome Scale for schizophrenia. Schizophr Bull. 1987;13:261–76. doi: 10.1093/schbul/13.2.261.
- [24] Wallwork RS, Fortgang R, Hashimoto R, Weinberger DR, Dickinson D. Searching for a consensus five-factor model of the Positive and Negative Syndrome Scale for schizophrenia. Schizophr Res. 2012; 137(1-3):246-50. doi: 10.1016/j.schres.2012.01.031.
- [25] Kirkpatrick B, Strauss GP, Nguyen L, Fischer BA, Daniel DG, Cienfuegos A, et al. The brief negative symptom scale: psychometric properties. Schizophr Bull, 2011;37(2):300-5. doi: 10.1093/schbul/sbq059.
- [26] Gerlach J, Korsgaard S, Clemmesen P, Lauersen A, ML, Magelund G, Noring U, et al. The St. Hans Rating Scale for extrapyramidal syndromes: reliability and validity. Acta Psychiatr Scand, 1993 Apr;87(4):244-52. doi: 10.1111/j.1600-0447.1993.tb03366.x.
- [27] Kern RS, Nuechterlein KH, Green MF, Baade LE, Fenton WS, Gold JM, et al. The MATRICS consensus cognitive battery, part 2: co-norming and standardization. Am J Psychiatry. 2008 Feb;165(2):214-20. doi: 10.1176/appi. ajp.2007.07010043.
- [28] Kerr SL, Neale JM. Emotion perception in schizophrenia: specific deficit or further evidence of generalized poor performance? J Abnorm Psychol. 1993 May;102(2):312-8. doi: 10.1037/0021-843X.102.2.312.
- [29] McDonald S, Bornhofen C, Shum D, Long E, Saunders C, Neulinger K. Reliability and validity of The Awareness of Social Inference Test

- (TASIT): a clinical test of social perception. Disabil Rehabil. 2006 Dec 30; 28(24):1529-42. doi: 10.1080/09638280600646185.
- [30] Ritsher JB, Otilingam PG, Grajales M. Internalized stigma of mental illness: psychometric properties of a new measure. Psychiatry Res. 2003 Nov 1;121(1):31-49.
- [31] Link BG. Understanding labeling effects in the area of mental disorders: an assessment of the effects of expectations of rejection. Am J Community Psychol. 1987;261–73.
- [32] Tait L, Birchwood M, Trower P. A new scale (SES) to measure engagement with community mental health services. J Ment Health. 2002;11(2):191-8. doi: 10.1080/09638230020023570-2.
- [33] Hollingshead AB. Four factor index of social status. Yale J Sociol. Volume 8, Fall 2011, pp 11-21.
- [34] Opoka SM, Lincoln TM. The effect of cognitive behavioral interventions on depression and anxiety symptoms in patients with schizophrenia spectrum disorders: a systematic review. Psychiatr Clin North Am. 2017Dec;40(4):641-59. doi: 10.1016/j.psc.2017.08.005.
- [35] Turkington D, Kingdon D, Rathod S, Hammond K, Pelton J, Mehta R. Outcomes of an effectiveness trial of cognitive—behavioural intervention by mental health nurses in schizophrenia. Br J Psychiatry. 2006;189:36–40. doi: 10.1192/bjp.bp.105.010884.
- [36] Vohs JL, Leonhardt BL, James AV, Francis MM, Breier A, Mehdiyoun N, et al. Metacognitive reflection and insight therapy for early psychosis: a preliminary study of a novel integrative psychotherapy. Schizophr Res. 2017;6–11. doi: 10.1016/j.schres.2017.10.041.
- [37] Gregory A, Mallikarjun P, Upthegrove R. Treatment of depression in schizophrenia: systematic review and meta-analysis. Br J Psychiatry. 2017;211:198–204. doi: 10.1192/bjp.bp.116.190520.
- [38] Galderisi S, Rucci P, Kirkpatrick B, Mucci A, Gibertoni D, Rocca P, et al. Interplay among psychopathologic variables, personal resources, context-related factors, and real-life functioning in individuals with schizophrenia a network analysis. JAMA Psychiatry. 2018;75:396–404. doi: 10.1001/jamapsychiatry.2017.4607.
- [39] Epskamp S, Borsboom D, Fried EI. Estimating psychological networks and their accuracy: a tutorial paper. Behav Res Methods. 2018;50:195–212. doi: 10.3758/s13428-017-0862-1.
- [40] Van Borkulo C, Boschloo L, Borsboom D, Penninx BWJH, Lourens JW, Schoevers RA. Association of symptom network structure with the course of longitudinal depression. JAMA Psychiatry. 2015;72:1219–26. doi: 10.1001/jamapsychiatry.2015.2079.
- [41] McNally RJ. Can network analysis transform psychopathology. Behav Res Ther. 2016;86:95–104. doi: 10.1016/j.brat.2016.06.006.
- [42] McNally RJ, Mair P, Mugno BL, Riemann BC. Co-morbid obsessive-compulsive disorder and depression: a Bayesian network approach. Psychol Med. 2017;47:1204–14. doi: 10.1017/S0033291716003287.
- [43] Scutari M. Learning Bayesian networks with the bnlearn R Package VV; 2009.
- [44] Scutari M, Nagarajan R. Identifying significant edges in graphical models of molecular networks. Artif Intell Med. 2013;57:207–17. doi: 10.1016/j. artmed.2012.12.006.
- [45] Carroll A, Fattah S, Clyde Z, Coffey I, Owens DGC, Johnstone EC. Correlates of insight and insight change in schizophrenia. Schizophr Res. 1999;35:247–53. doi: 10.1016/S0920-9964(98)00142-X.
- [46] Crumlish N, Whitty P, Kamali M, Clarke M, Browne S, McTigue O, et al. Early insight predicts depression and attempted suicide after 4 years in first-episode schizophrenia and schizophreniform disorder. Acta Psychiatr Scand. 2005;112:449–55. doi: 10.1111/j.1600-0447.2005.00620.x.
- [47] Hwang SS, Chang JS, Lee KY, Kim SH, Ahn YM, Kim YS. Causal model of insight and psychopathology based on the PANSS factors: 1-year crosssectional and longitudinal revalidation. Int Clin Psychopharmacol. 2009; 24:189–98.
- [48] Mohamed S, Rosenheck R, McEvoy J, Swartz M, Stroup S, Lieberman JA. Cross-sectional and longitudinal relationships between insight and attitudes toward medication and clinical outcomes in chronic schizophrenia. Schizophr Bull. 2009;35(2):336–46.
- [49] Smith TE, Hull JW, Santos L. The relationship between symptoms and insight in schizophrenia: a longitudinal perspective. Schizophr Res. 1998; 33(1–2):63–7.

- [50] Gharabawi GM, Lasser RA, Bossie CA, Zhu Y, Amador X. Insight and its relationship to clinical outcomes in patients with schizophrenia or schizoaffective disorder receiving long-acting risperidone. Int Clin Psychopharmacol. 2006;21:233–40.
- [51] Kruck CL, Flashman LA, Roth RM, Koven NS, McAllister TW, Saykin AJ. Lack of relationship between psychological denial and unawareness of illness in schizophrenia-spectrum disorders. Psychiatry Res. 2009;169: 33–8. doi: 10.1016/j.psychres.2008.07.010.
- [52] Moore O, Cassidy E, Carr A, O'Callaghan E. Unawareness of illness and its relationship with depression and self-deception in schizophrenia. Eur Psychiatry. 1999;14:264–9. doi: 10.1016/S0924-9338(99)00172-8.
- [53] De Hert MAF, Simon V, Vidovic D, Franic T, Wampers M, Peuskens J, et al. Evaluation of the association between insight and symptoms in a large sample of patients with schizophrenia. Eur Psychiatry. 24.8 (2009): 507-12. doi: 10.1016/j.eurpsy.2009.04.004.
- [54] Rabany L, Weiser M, Levkovitz Y. Guilt and depression: two different factors in individuals with negative symptoms of schizophrenia. Eur Psychiatry. 28.6 (2013): 327-31. doi: 10.1016/j.eurpsy.2012.02.008.
- [55] Drake RJ, Nordentoft M, Haddock G, Arango C, Fleischhacker WW, Glenthøj B, et al. Modeling determinants of medication attitudes and poor adherence in early nonaffective psychosis: implications for intervention. Schizophr Bull. 2015;41:584–96. doi: 10.1093/schbul/sbv015.
- [56] Rossi A, Galderisi S, Rocca P, Bertolino A, Rucci P, Gibertoni D, et al. Personal resources and depression in schizophrenia: the role of selfesteem, resilience and internalized stigma. Psychiatry Res. 2017;256: 359–64. doi: 10.1016/j.psychres.2017.06.079.
- [57] Staring ABP, Van der Gaag M, Van den Berge M, Duivenvoorden HJ, Mulder CL. Stigma moderates the associations of insight with depressed mood, low self-esteem, and low quality of life in patients with schizophrenia spectrum disorders. Schizophr Res. 2009;115:363–9. doi: 10.1016/j. schres.2009.06.015.
- [58] Caqueo-Urízar A, Miranda-Castillo C, Giráldez SL, Maturana S-LL, Pérez MR, Tapia FM. An updated review on burden on caregivers of schizophrenia patients. Psicothema, 26 (2) (2014). doi: 10.7334/psicothema2013.86.
- [59] De Hert MAF, Simon V, Vidovic D, Franic T, Wampers M, Peuskens J, et al. Evaluation of the association between insight and symptoms in a large sample of patients with schizophrenia. Eur Psychiatry. 2009b;24:507–12. doi: 10.1016/j.eurpsy.2009.04.004.
- [60] Justo A, Risso A, Moskowitz A, Gonzalez A. Schizophrenia and dissociation: its relation with severity, self-esteem and awareness of illness. Schizophr Res. 2018;197:170–5. doi: 10.1016/j.schres.2018.02.029.
- [61] Sandhu A, Ives J, Birchwood M, Upthegrove R. The subjective experience and phenomenology of depression following first episode psychosis: a qualitative study using photo-elicitation. J Affect. 2013;149:166–74.
- [62] Upthegrove R, Ross K, Brunet K, McCollum R, Jones L. Depression in first episode psychosis: the role of subordination and shame. Psychiatry Res. 2014;217:177–84.
- [63] Konsztowicz S, Lepage M. The role of illness engulfment in the association between insight and depressive symptomatology in schizophrenia. J Psychiatr Res. 111 2019: 1-7. doi: 10.1016/j.jpsychires.2018.11.001.
- [64] Rossi A, Amore M, Galderisi S, Rocca P, Bertolino A, Aguglia E, et al. The complex relationship between self-reported 'personal recovery' and clinical recovery in schizophrenia. Schizophr Res, 192 2018: 108-12. doi: 10.1016/j.schres.2017.04.040.
- [65] Wasserman S, De Mamani AW, Suro G. Shame and guilt/self-blame as predictors of expressed emotion in family members of patients with schizophrenia. Psychiatry Res 196.1 (2012): 27-31. doi: 10.1016/j.psychres.2011.08.009.
- [66] Birchwood M, Mason R, Macmillan F, Healy J. Depression, demoralization and control over psychotic illness a comparison of depressed and non-depressed patients with a chronic psychosis. Psychol Med 23.2 (1993): 387-95. doi: 10.1017/S0033291700028488.
- [67] Cavelti M, Kvrgic S, Beck E-MM, Rüsch N, Vauth R, Rusch N, et al. Self-stigma and its relationship with insight, demoralization, and clinical outcome among people with schizophrenia spectrum disorders. Compr Psychiatry. 2012;53:468–79. doi: 10.1016/j.comppsych.2011.08.001.

- [68] Lien YJ, Chang HA, Kao YC, Tzeng NS, Yeh CB, Loh CH. Self-stigma mediates the impact of insight on current suicide ideation in suicide attempters with schizophrenia: results of a moderated mediation approach. Suicide Life-Threatening Behav. 48.6 (2018): 661-76. doi: 10.1111/sltb.12384.
- [69] Pompili M, Ruberto A, Kotzalidis GD, Girardi P, Tatarelli R. Suicide and awareness of illness in schizophrenia: an overview. Bull Menninger Clin. 2004;68:297–318. doi: 10.1521/bumc.68.4.297.56643.
- [70] Lysaker PH, Vohs J, Hillis JD, Kukla M, Popolo R, Salvatore G, et al. Poor insight into schizophrenia: contributing factors, consequences and emerging treatment approaches. Expert Rev Neurother. 2013b;13(7):785–93.
- [71] Landgraf D, McCarthy MJ, Welsh DK. Circadian clock and stress interactions in the molecular biology of psychiatric disorders. Curr Psychiatry Rep. 16.10 (2014): 483. doi: 10.1007/s11920-014-0483-7.
- [72] Nelson B, McGorry PD, Wichers M, Wigman JTW, Hartmann JA. Moving from static to dynamic models of the onset of mental disorder: a review. JAMA Psychiatry. 2017;74:528–34. doi: 10.1001/jamapsychiatry.2017.0001.
- [73] Bringmann LF, Vissers N, Wichers M, Geschwind N, Kuppens P, Peeters F, et al. A network approach to psychopathology: new insights into clinical longitudinal data. PLoS One. 2013;8:e60188.
- [74] De Ron J, Fried EI, Epskamp S. Psychological networks in clinical populations: investigating the consequences of Berkson's bias. Psychol Med. 2019:1–9.
- [75] Haslbeck JMB, Borsboom D, Waldorp LJ. Moderated network models. Multivariate Behav Res. 2019: 1-32. doi: 10.1080/00273171.2019.1677207.

# **Appendix**

# The members of the Italian Network for Research on Psychoses involved in this study

Members of the Italian Network for Research on Psychoses involved in this study include: Giulia Petrilli and Matteo Respino (University of Genoa); Marco Papalino, Andrea Falsetti, and Vita Maria Calia (University of Bari); Stefano Barlati, Giacomo Deste, and Cesare Turrina (University of Brescia); Federica Pinna, Alice Lai, and Silvia Lostia di Santa Sofia (University of Cagliari); Maria Salvina Signorelli and Antonio Petralia (University of Catania); Mauro Pettorruso, Gaia Barone, and Anatolia Salone (University of Chieti); Giuseppe Piegari, Carmen Aiello, Francesco Brando, and Luigi Giuliani (University of Campania "Luigi Vanvitelli," Naples); Mario Altamura, Raffaella Carnevale, and Flavia Padalino (University of Foggia); Laura Giusti, Anna Salza, Donatella Ussorio, Giulia Pizziconi, Valeria Santarelli, and Francesca Pacitti (University of L'Aquila); Andrea de Bartolomeis (University of Naples Federico II); Eleonora Gambaro, Eleonora Gattoni, and Carla Gramaglia (University of Eastern Piedmont, Novara); Chiara De Panfilis, Paolo Ossola, and Matteo Tonna (University of Parma); Claudia Carmassi, Barbara Carpita, and Ivan Cremone (University of Pisa); Anna Comparelli, Valentina Corigliano, and Roberto Brugnoli (Sapienza University of Rome); Giulio Corrivetti, Giammarco Cascino, and Gianfranco Del Buono (Department of Mental Health, Salerno); Andrea Fagiolini, Simone Bolognesi, and Arianna Goracci (University of Siena); Giorgio Di Lorenzo, Cinzia Niolu, and Michele Ribolsi (Tor Vergata University of Rome); Silvio Bellino, Paola Bozzatello, and Claudio Brasso (University of Turin).